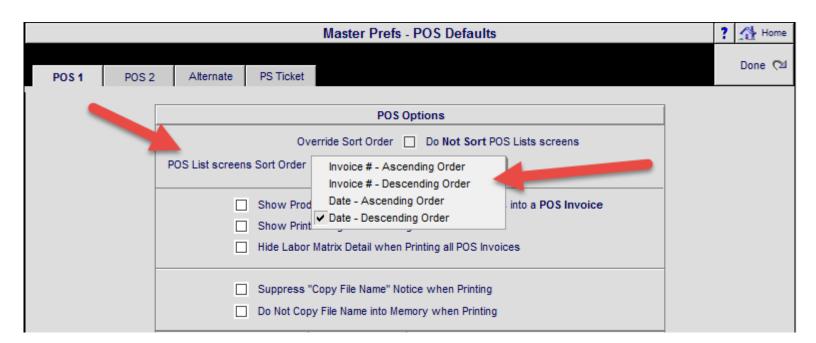


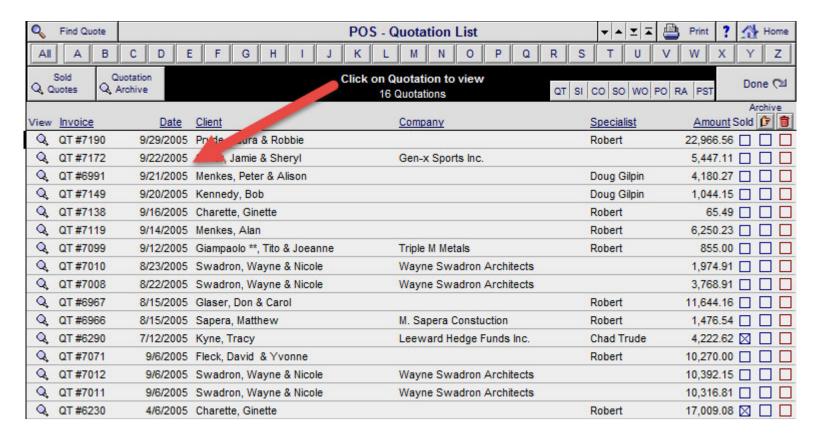
SCPS 12.1v1 Upgrade New Features, Enhancements and Fixes 11-25-2015

Enhancement: Master Prefs/POS: 4 Sort Order Options

You can now choose how you would like all of the POS Invoice screens to Sort as a default.

- 1. Invoice # Ascending Order
- 2. Invoice # Descending Order
- 3. Date Ascending Order
- 4. Date Descending Order

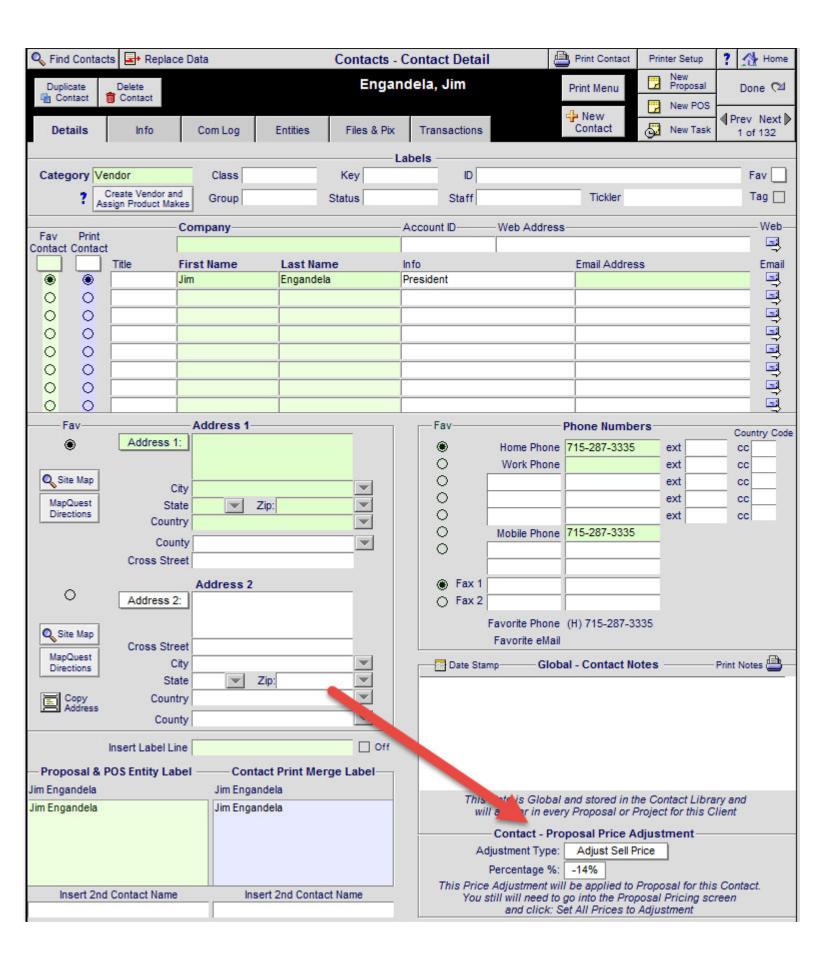




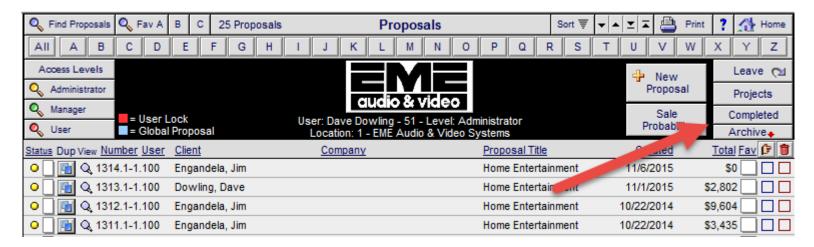
Enhancement: Proposal: Automatic Contact Price Adjustment Feature

You can now set a Pricing Discount for a Contact, so that when you create a Proposal for that Contact the Discount will automatically be entered into the Proposal Pricing screen, Discount.

You will still need to apply that discount in the Proposal, by going into the Proposal/Pricing screen and updating the price.



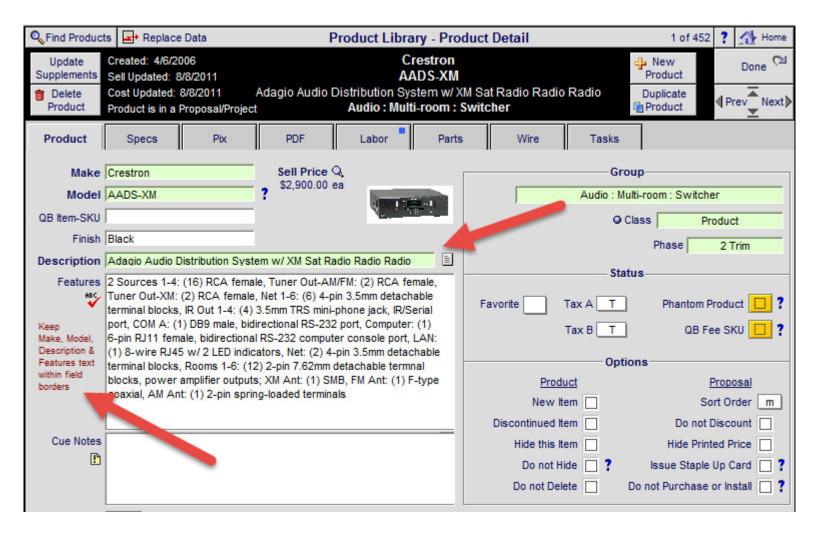
You can now access your Completed Projects directly from the Proposal list screen.



Enhancement: Proposal/Print Menu: All reports-Increase Product Description field size

The field size that holds Product Descriptions in Proposals has been increased.

You still need to try to stay within the field border in the Product Library/Product Detail screen, but the reports will now not be clipped off if you exceed the field size a bit.



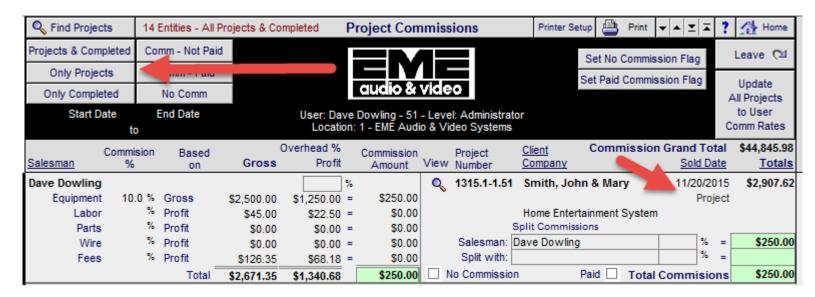
Zone 2 - Living Room

Home music systems require careful design and installation to achieve their maximum hi-fidelity potential. music is the communication of emotion. a great stereo must sound pleasant and be emotionally involving, to achieve this care must be taken in matching and tuning each component so that the whole system will perform in harmony with the music, frequency response, sound pressure levels, imagery, tonal balance and distortion are a few of the parameters that are taken into consideration and adjusted for maximum performance.

	Qty	Ext. Price
Audio	1	
Linn: Classik Movie Di: Integrated multi-channel DVD-CD player/tuner/preamp/power amplifiers: Black	1 ea	\$3,395.75
Klipsch: RS-7: Reference Surround Speaker: Matte Black	2 ea	\$765.00
Klipsch: RC-35: Center Channel Speaker: Black Ash	1 ea	\$339.15
Klipsch: RF-35: Reference Tower Speaker: Black Ash	2 ea	\$848.30
Linn: Ninka: Floor-standing loudpeakers: pair: Black	1 pr	\$1,572.50
Klipsch: RSW-10: Reference Subwoofer: Black Ash	1 ea	\$850.00
	Equipment	\$7,770.70
	Installation	\$925.00
	Misc. Parts	\$95.00
	Wire & Cable	\$2,271.75
	Zone 2 - Living Room	\$11,062.45

Enhancement: Project Manager/Commissions: Show Projects & Completed

You can now find Only Projects or Only Completed Projects in the Project Manager/Commissions screen and each entity displays it's status.



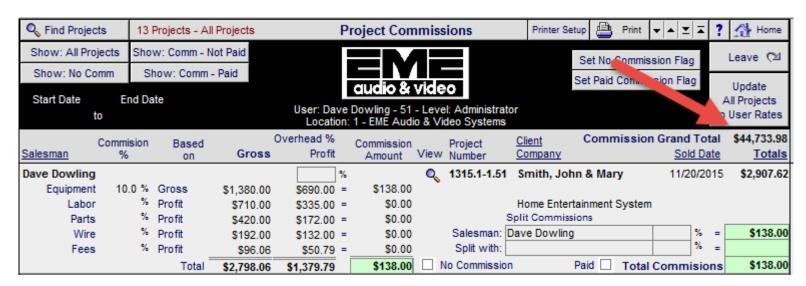
Enhancement: Project Manager/Commissions: Find Projects & Completed Option

The Find Projects screen now has an Option to Only Projects or Only Completed Projects.

Clear All Fields	Fin	d Commsions - U	Itility								
	Enter find criteria and click the Done/Find button										
				Show Only Projects (Blank) Show Only Completed Projects Show Projects and Completed Projects No Commission Paid							
—— Salesman	creation date from proposal list Today 11/22/2015 Start Date to	Entity Number	Client	Company							

Enhancement: Project Manager/Commissions: Show Grand Total on Screen & Report

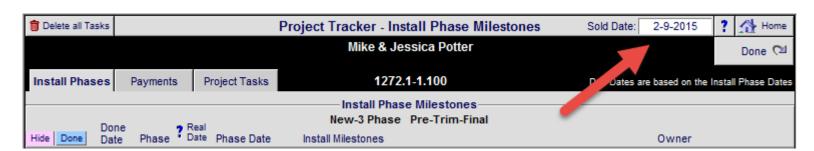
The Total Commission amount is now displayed on the screen for all of the entities showing on the screen.



Start Date	End to	Date	E	ME Audio & V S	'ideo Syster ales Comi			Report		1/20/2015 Page 4
Salesman	Commision %	Based	Gross	Profit	Commission Amount	View	Project Number	Client Company	Sold Date	Totals
Jim Engandela	1			%			1288.1-1.10		4/25/2007	\$6,959.39
Equipment	10.0 %	Gross	\$4,270.25	\$1,606.75 =	\$427.03					
Labor	10.0 %	Gross	\$689.03	\$311.75 =	\$68.90			Home Entertainment Sy	vstem	
Parts	10.0 %		\$210.00	\$86.00 =	\$21.00			Spit Commissions		
Wire	10.0 %	Gross	\$1,059.40	\$504.40 =	\$105.94		Salesman:	Jim Engandela	% =	\$667.91
Fees	10.0 %	Gross	\$450.42	\$225.21 =	\$45.04		Split with:		% =	
		Total	\$6,679.10	\$2,734.11	\$667.91		No Commissio	n Paid 🗌	Total Commisions	\$667.91
Jim Engandela	1			%			1297.1-1.10	Asher, LeRoy	6/30/2014	\$50,033.20
Equipment	10.0 %	Gross	\$3,900.00	\$1,560.00 =	\$390.00					
Labor	10.0 %	Gross	\$7,750.00	\$3,633.33 =	\$775.00			Home Entertainment S	ystem	
Parts	10.0 %		\$28,150.00	\$11,290.00 =	\$2,815.00			Spit Commissions		
Wire	10.0 %	Gross	\$7,020.00	\$3,240.00 =	\$702.00		Salesman:	Jim Engandela	% =	\$4,745.81
Fees	10.0 %	Gross	\$638.10	\$326.85 =	\$63.81		Split with:		% =	
		Total	\$47,458.10	\$20,050.18	\$4,745.81		No Commissio	n Paid 🗌 .	Total Commisions	\$4,745.81
Jim Engandela	1			%			1298.1-1.10	Asher, LeRoy	7/2/2014	\$40,906.38
Equipment	10.0 %	Gross	\$37,500.00	\$18,750.00 =	\$3,750.00					
Labor	10.0 %		\$675.00	\$337.50 =	\$67.50			Home Entertainment Sy	ystem	
Parts	10.0 %		\$0.00	\$0.00 =	\$0.00			Spit Commissions		
Wire	10.0 %		\$0.00	\$0.00 =	\$0.00		Salesma	Jim Engandela	% =	\$4,007.03
Fees	10.0 %	Gross	\$1,895.25	\$1,022.63 =	\$189.53		Split with:		% =	
		Total	\$40,070.25	\$20,110.13	\$4,007.03		No Commissio	n Paid 🗌 1	Total Commisions	\$4,007.03
Jim Engandela	1			%			1303.1-1.10	Engande. Jim		\$139.98
Equipment	10.0 %	Gross	\$2,500.00	\$1,250.00 =	\$250.00					
Labor	10.0 %		\$45.00	\$22.50 =	\$4.50			Home Entertainmen	vstem	
Parts	10.0 %	Gross	\$0.00	\$0.00 =	\$0.00			Spit Commissions		
Wire	10.0 %	Gross	\$0.00	\$0.00 =	\$0.00		Salesman:	Jim Engandela	% =	\$267.14
Fees	10.0 %	Gross	\$126.35	\$68.18 =	\$12.64		Split with:		% =	
		Total	\$2,671.35	\$1,340.68	\$267.14		No Commissio	n Paid 🗌 🕆	Total Commisions	\$267.14
								Jim Engandela Tot	tal Commisions	\$44,595.98
								Grand Tot	tal Commisions	\$44,733.98

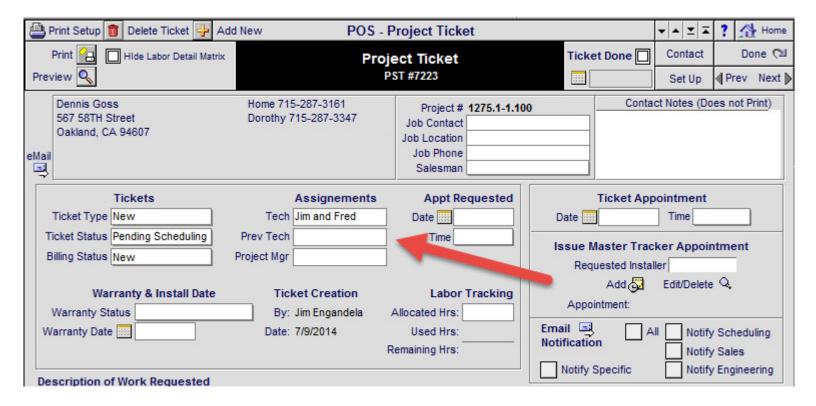
Enhancement: Project/Tracker: Add modifiable Sold Date field

The Sold Date of a Project can now be changed in the Project Tracker screen.



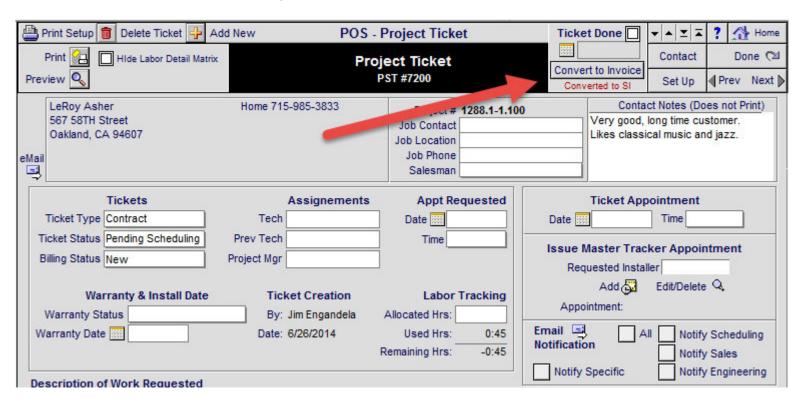
Enhancement: POS/Service Tickets: Enable manual field entry

You can now manually enter multiple Techs in these fields as well as select them from the pop up menu.



Enhancement: POS/Service Ticket: Convert to Sales Invoice

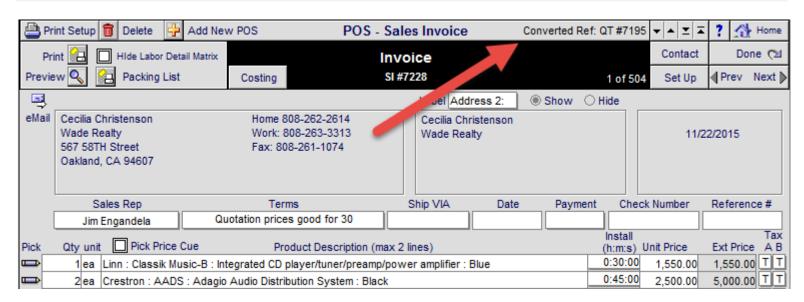
You can now Convert a Service Ticket directly into a Sales Invoice



PST List shows Tickets that have been Converted



Sales Invoices show PST or Quotation Reference number



Enhancement: POS/All Invoice List screens: Rearrange columns to move Date

The POS Invoice Date has been moved next to the Invoice Number on all POS Invoice List screens



Enhancement: POS/All Invoices/Find: Date Range Option

All POS Invoice Find screens now have a Date Range option so that you can find POS Invoices by date or date range.



Enhancement: POS/PO's: Print PO List: Add PO Total Amount

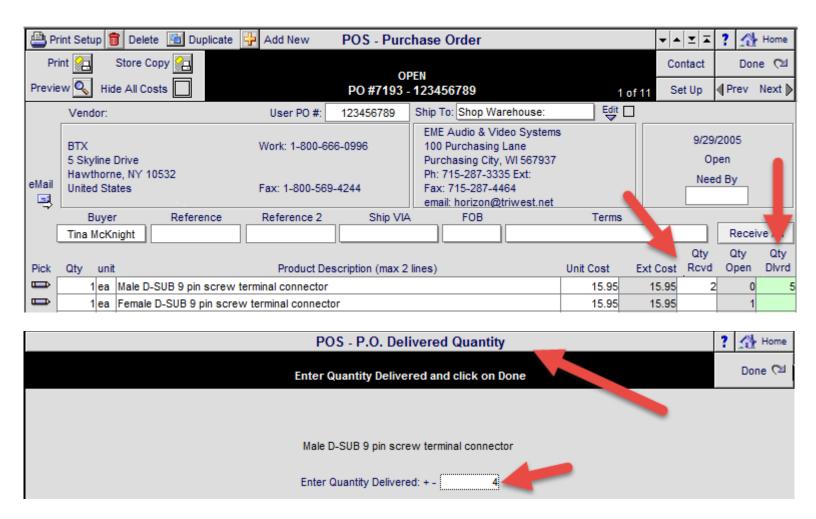
The PO Total Amount has been added to the POS PO Invoice report

11/22/2015		POS INVOICE LIST					
Date	Invoice	Company	Reference	PO Total			
9/29/2005	PO #7193 - 123456789	BTX		31.90			
9/28/2005	PO #7187	Precor	Lipson	336.00			

Enhancement: POS/PO's: Quantity Received and Delivered

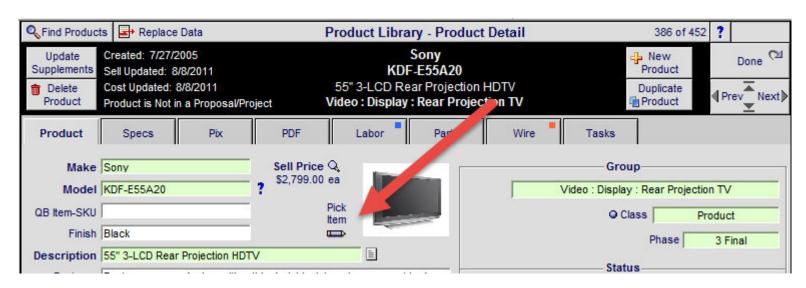
The POS PO Qty Received Incremental mechanism has been Increased from 25 Line Items to all 100 Line Items

A POS PO Qty Delivered Incremental mechanism has been added to the PO screen.



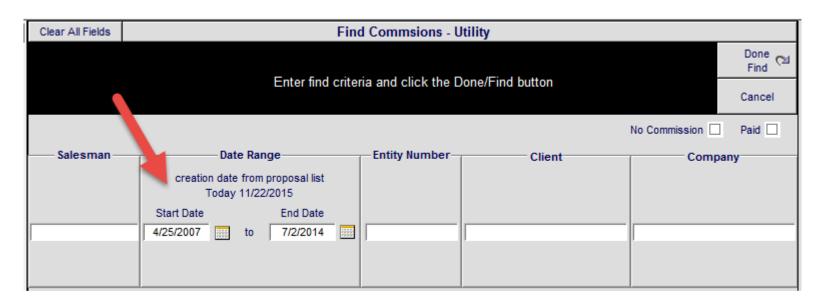
Fix: Proposal/Pick Product: Pick Product button

When Picking a Product from the POS module and going into the Product Detail screen, the Pick Item button now works properly and adds the product to the POS Invoice.



Fix: Project Manager/Commissions/Find: Fix Date Range Find

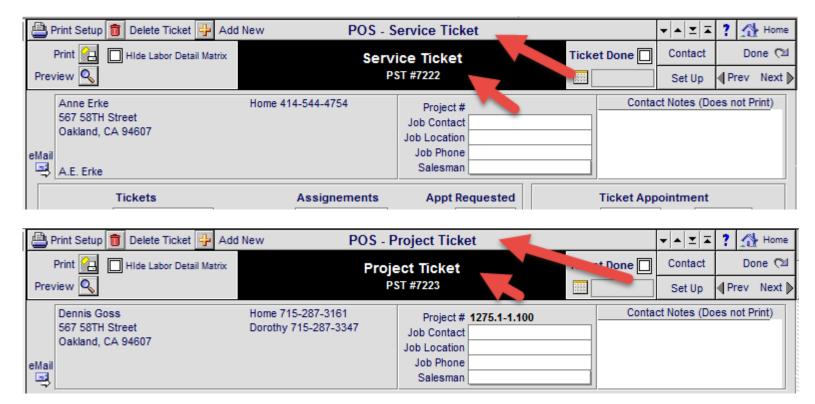
The Date Range Option now works properly in the Project Manager/Find Commission screen.



Fix: POS Project Service Ticket header

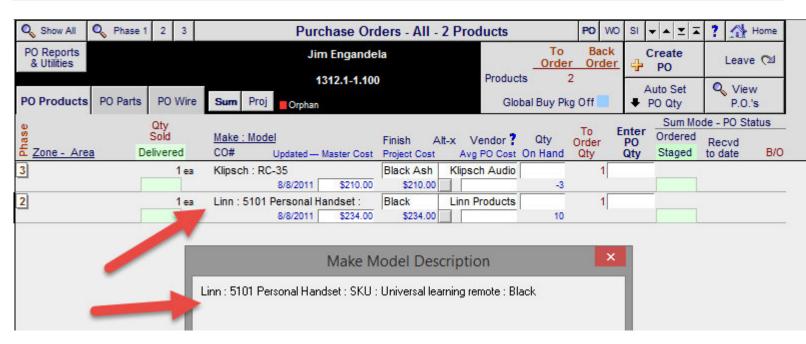
When creating a Ticket from the POS module the Ticket now shows "Service".

When creating a Ticket from the Project module the Ticket now shows "Project".

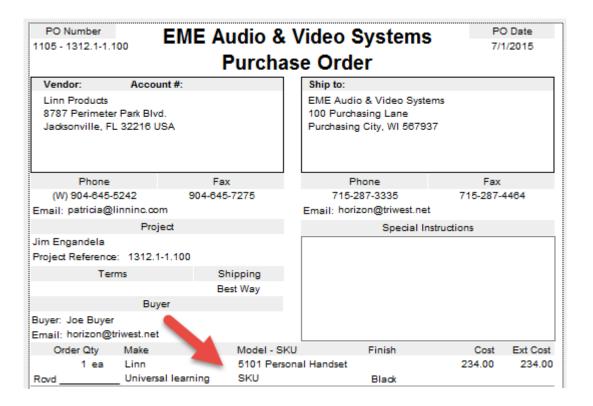


SCPS 12.0v1 Upgrade New Features, Enhancements and Fixes 7-13-2015

Enhancement: Project/PO's: Add SKU to all screens, PO's and Reports

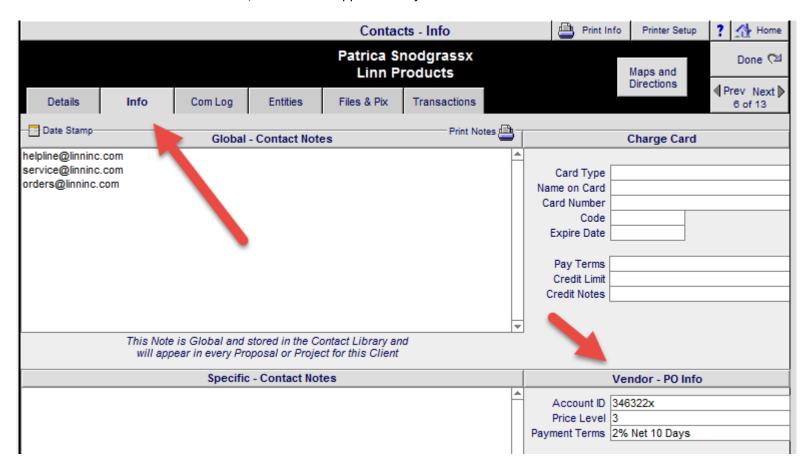


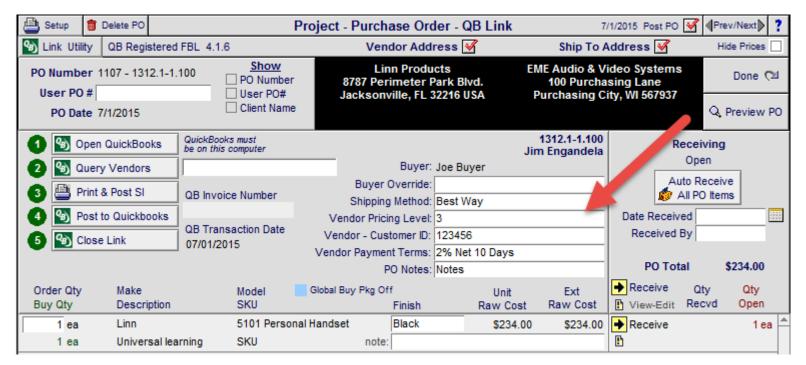


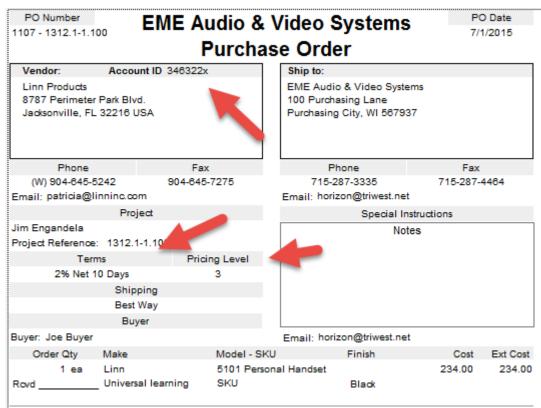


Enhancement: Project/PO's: Add Vendor Contact and PO Info

Vendor - PO Info entered into Contacts/Info will now appear in Project PO's.



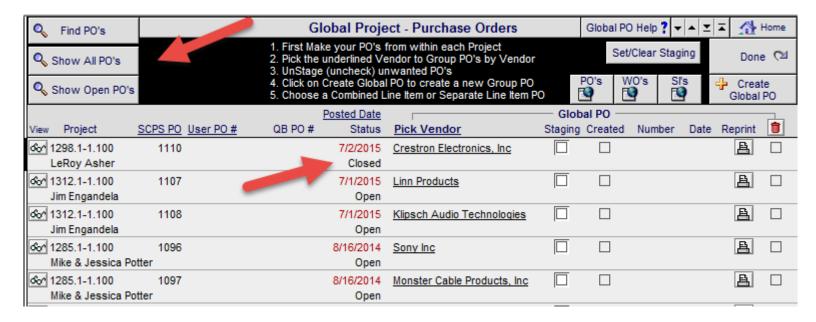




Enhancement: Project Manager/PO's: Show Open PO's

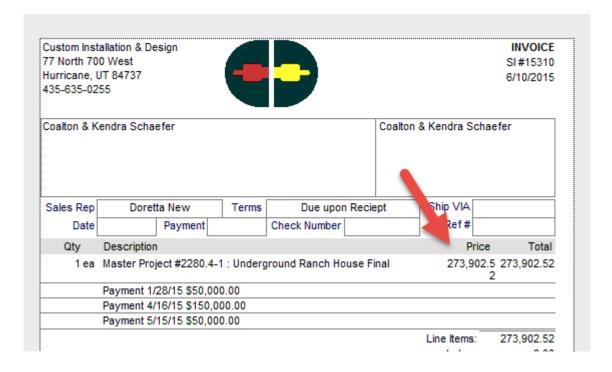
When entering the Project PO's the screen will initially only show OPEN PO's. You have the option to then Show All PO's or only Open PO's by clicking on these buttons.

The PO Status is now shown for each PO as well.



Enhancement: POS/Invoices: Increase size of Unit Price field

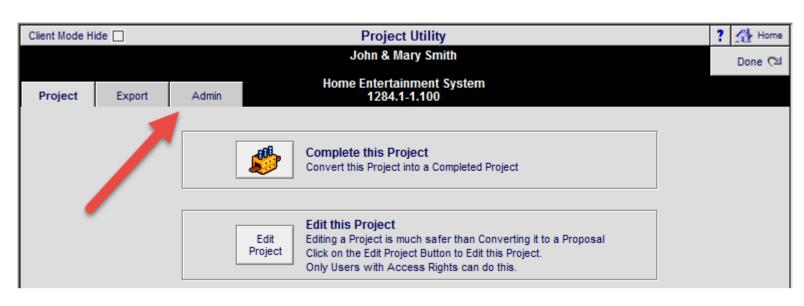
All POS Invoice Unit Price Fields have been expanded to display 8 digits.

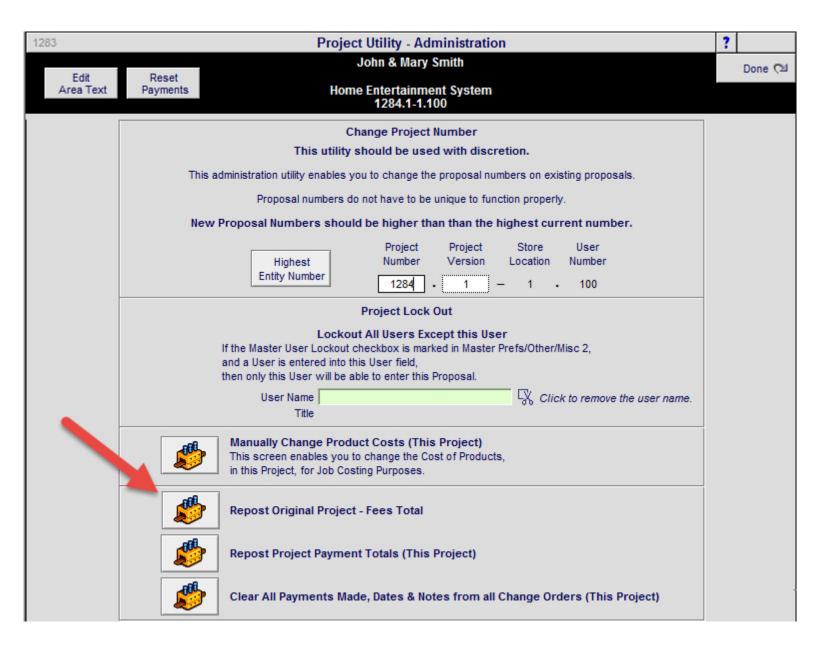


Enhancement: Project/Utility/Adm: Repost Original Project Fees

This Utility will Repost the Original Project Fees on the Master Project







Enhancement: Proposals: Probability of Sale

A new screen to monitor the Probability of the Sale has been added. This screen enables you to enter the Probability % and the estimated Install Phase Month. You can also sort by Probability in Ascending or Descending Order or by Install Phase Month.

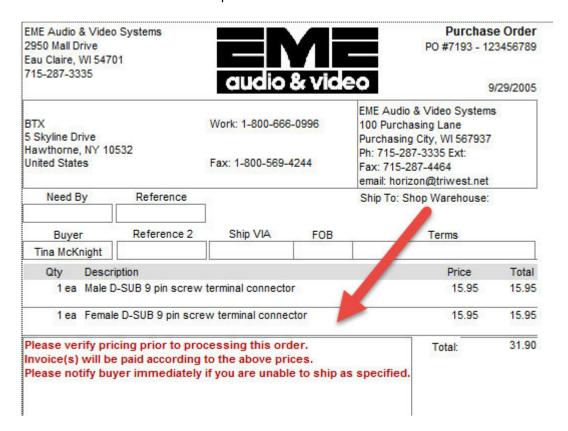




7/8/20			al "Probability of Sale"			1							
	Mr. & Mrs. Christenson North American Fly LTD												
Status	Number User	Client	Created	Total	Fav	Probability Pre Trm Fin							
	1289.1-1.100	Christenson, Lee North American Fly LTD	4/26/2007	\$7,871		90% Dec Mar Jun							
	1312.1-1.100	Engandela, Jim	10/22/2014	\$8,101		75% Apr May Aug							
	1308.1-1.100	Engandela, Jim	9/10/2014	\$0		1% Sep Aug Jul							

Enhancement: POS: PO Comments - Bold and Red Text

The POS PO Comments field now prints in Red Bold format



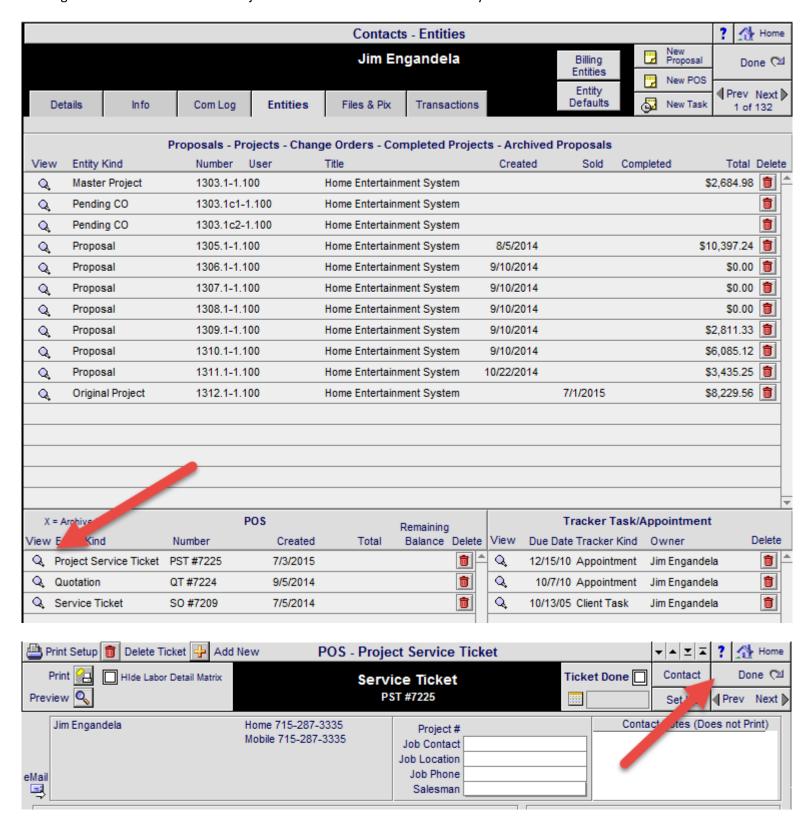
Enhancement: Project/Print Menu/Projects/Staging Reports: Add SKU & Received Lines

The Product SKU number is now on a separate line and addition Receiving lines have been added.

,			
7/12/2015 Total Qty Sorted by Make-Mod	EME Audio & Video System Staging Docume Pat Klise Capitol S Home Entertain 1267.1-	ent - Products Sales Company ment System	Page 1
Phase-Class Qty	Make-Model-Finish SKU Description Unit Cost-Unit Sell		ate Initial
	a Crestron : AADS : Black	Order	
	Adagio Audio Distribution System	Rc'vd	
	\$1,250.00 \$2,500.00	Rc'vd	
		Stock	
		Delivered	
	#		
3 Final 1e	a Klipsch : RC-35 : Black Ash	Order	
	Center Channel Speaker	Rc'vd	
	\$210.00 \$399.00	Rc'vd	
		Stock	
		Delivered	
	#		
3 Final 2 e	a Klipsch : RF-35 : Black Ash	Order	
	Reference Tower Speaker	Rc'vd	
	\$262.50 \$499.00	Rc'vd	
		Stock	
		Delivered	
	#		
3 Final 2 e	a Klipsch: RS-7: Matte Black	Order	
	Reference Surround Speaker	Rc'vd	
	\$238.50 \$450.00	Rc'vd	
		Stock	
		Delivered	
	#		
3 Final 1 e	a Klipsch : RSW-10 : Black Ash	Order	
	Reference Subwoofer	Rc'vd	
	\$525.00 \$1,000.00	Rc'vd	
		Stock	
	-	Delivered	
a Tailer	#		
2 Trim 2 e	a Linn : 5101 Personal Handset : Black	Order	
	SKU	Rc'vd	
	Universal learning remote \$234.00 \$390.00	Ro'vd	
	\$254.00 \$350.00	Stock	
	#	Delivered	

Fix: Contact Entities: Clicking on a Project Ticket now goes to the Project Ticket

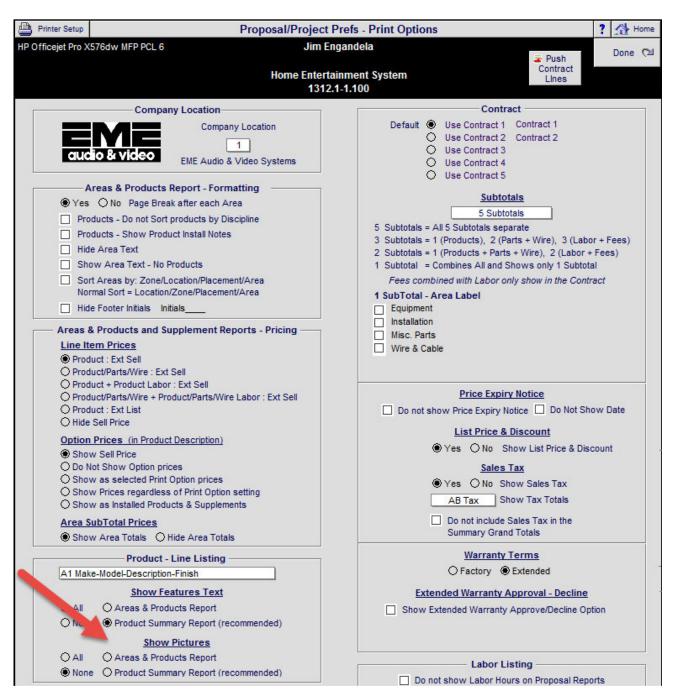
Clicking on the Done button in the Project Ticket returns to the Contact Entity screen.



SCPS 11.9v4 Upgrade New Features, Enhancements and Fixes 6-29-2015

Fix: Proposal/Print Menu/Print Options: Show Pictures Option

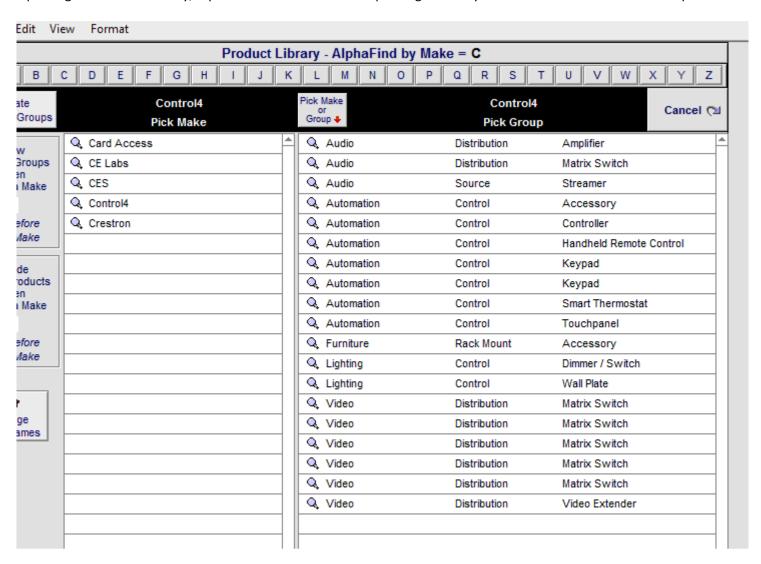
The option to Not Show Product Pictures on All Reports and/or specific Reports, now works properly.



SCPS 11.9v3 Upgrade New Features, Enhancements and Fixes 6-15-2015

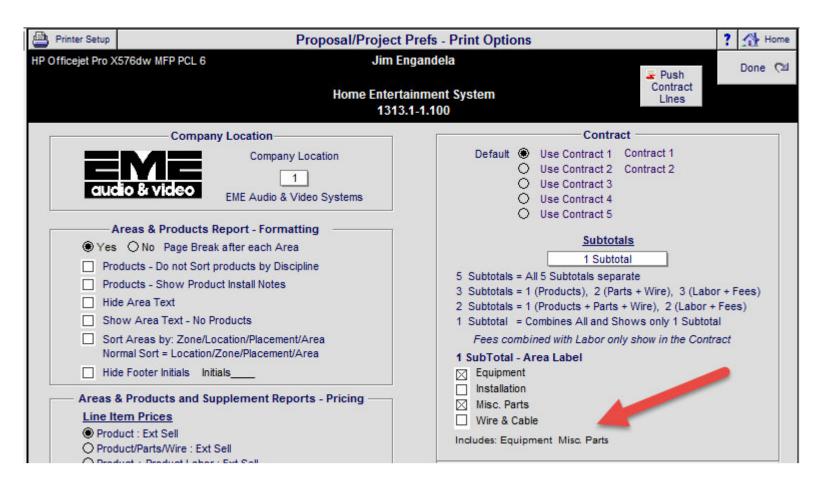
Fix: Improve Product Library Group Update Routine

Updating the Product Library, Alpha Finder - Make and Group listing now only shows one iteration of each Group



Fix: Proposal/Print Menu/Options: Display Single Subtotal Text Line

The Single Subtotal Text Lines was showing on Proposal Reports even when all Check Boxes were not checked. This has been fixed.



SCPS 11.9v2 Upgrade New Features, Enhancements and Fixes 6-10-2015

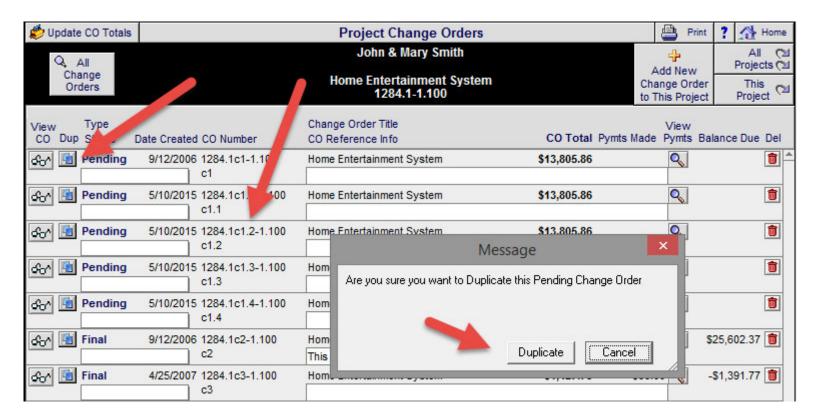
Fix: Product Library/Product Detail/Wire Supplement: Adding Bulk Wire Class Correction

When Picking Products into a Proposal that have User Assigned Pre-Cut Wire Supplements, the Wires were being assigned a Bulk Wire Classification. This has been fixed.

SCPS 11.9v1 Upgrade New Features, Enhancements and Fixes 6-4-2015

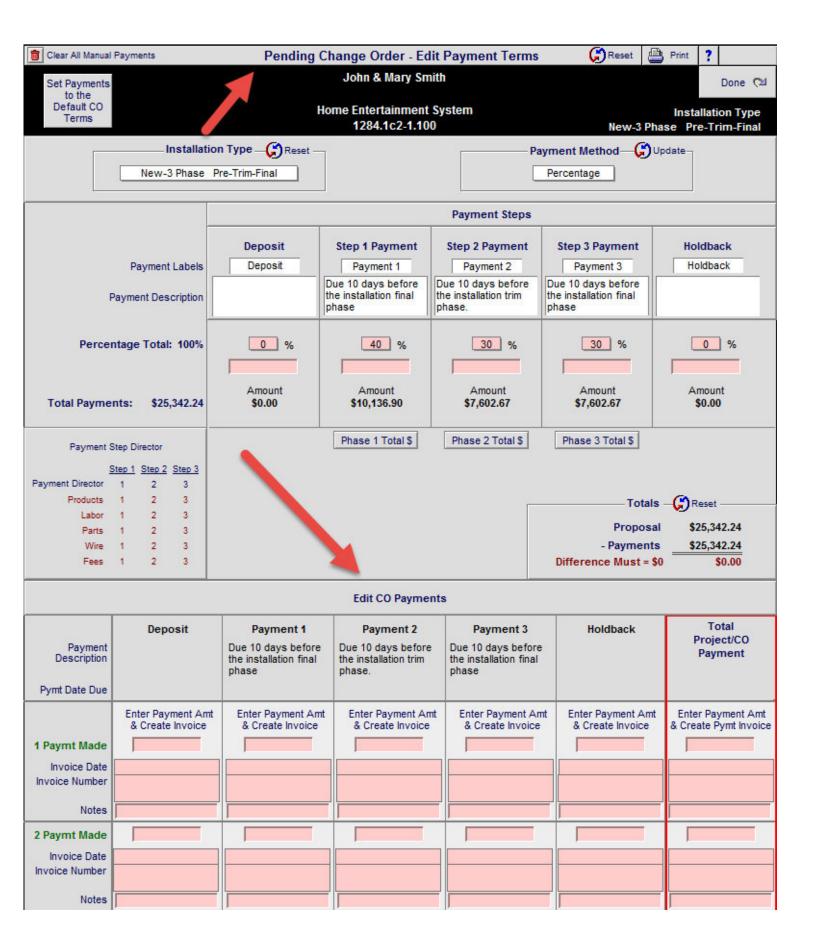
Enhancement: Duplicate Pending Change Orders

Pending Change Orders can now be Duplicated and then modified for a specific Project.



Enhancement: Edit Pending CO Payments

Users can now Edit Pending Change Order Payments



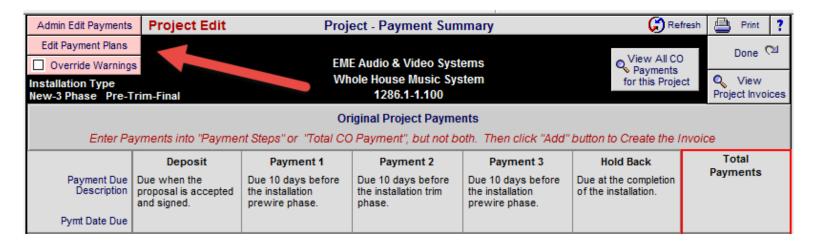
Enhancement: Edit Final CO Payments

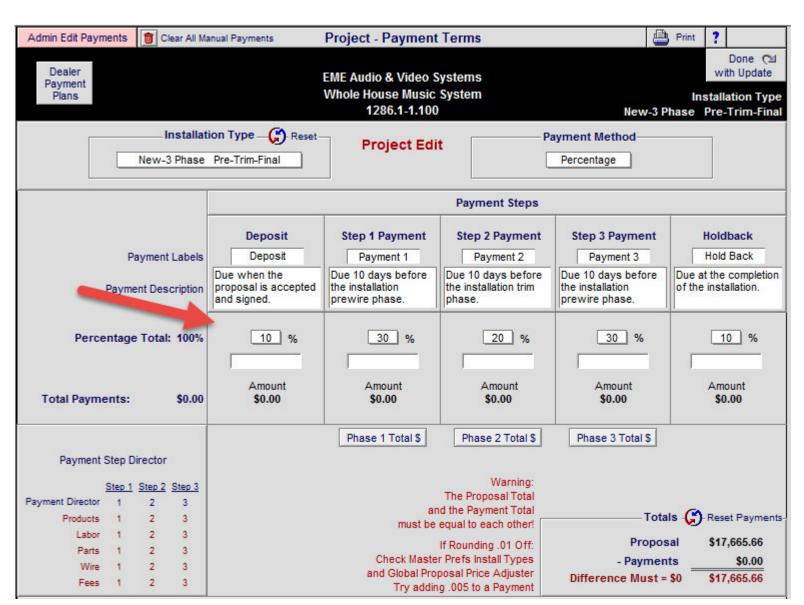
Administrators can now Edit Final Change Order Payment Amounts

2		Final Chang	je Order - Paymen	t Director Edit		
		1	John & Mary Smith			Done €
Installation Type		Hor	me Entertainment Sy	stem		
New-3 Phase Pre-1	Trim-Final		1284.1c1-1.100			
			Payment Steps			
Enter Pa	ayments into "Payme	nt Steps" or "Total CC	D Payment", but not b	oth. Then click "Add"	button to Create the	Invoice
	Deposit	Payment 1	Payment 2	Payment 3	Holdback	Total
Payment Description	Due when the proposal is accepted and signed.	Due 10 days before the installation prewire phase.	Due 10 days before the installation trim phase.	Due 10 days before the installation prewire phase.	Due at the completion of the installation.	Project/CO Payment
Pymt Date Due						
	Enter Payment Amt & Create Invoice	Enter Payment Amt & Create Invoice	Enter Payment Amt & Create Invoice	Enter Payment Amt & Create Invoice	Enter Payment Amt & Create Invoice	Enter Payment Amt & Create Pymt Invoice
1 Paymt Amt Made			\$555.00			
Invoice Date			5/8/2015			
Invoice Number			3035 - 1284.1c1-1.100		76	
Notes			1204.101-1.100			
2 Paymt Amt Made						
Invoice Date						2
Invoice Number						
Notes						
3 Paymt Amt Made						
Invoice Date						
Invoice Number						
Notes						
Paymt Amt Made						
Invoice Date						
Invoice Number	100					
Notes						
CO Payments						
Total Pymts Made			\$555.00			\$555.00
CO Balance Due			-\$555.00			\$555.00

Enhancement: Edit Project and Final CO Payments

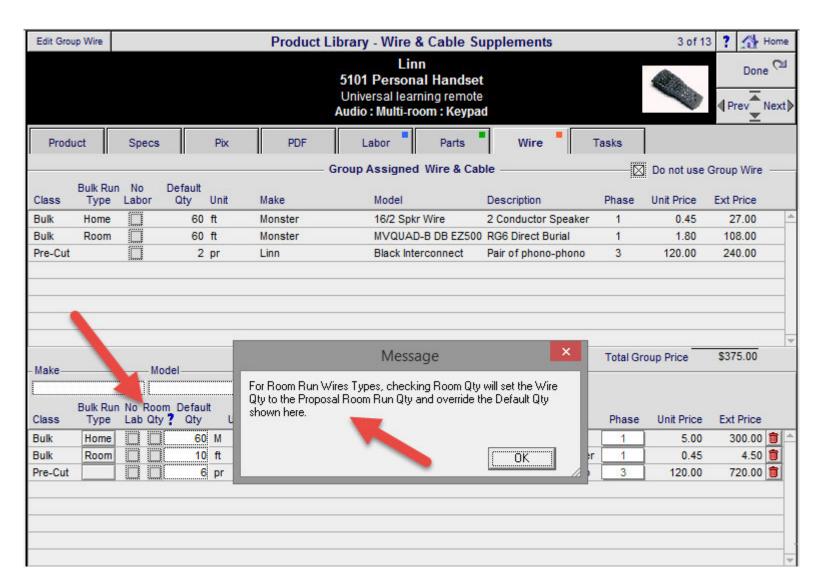
Administrators can now Edit Project Payment Percentages and Amounts





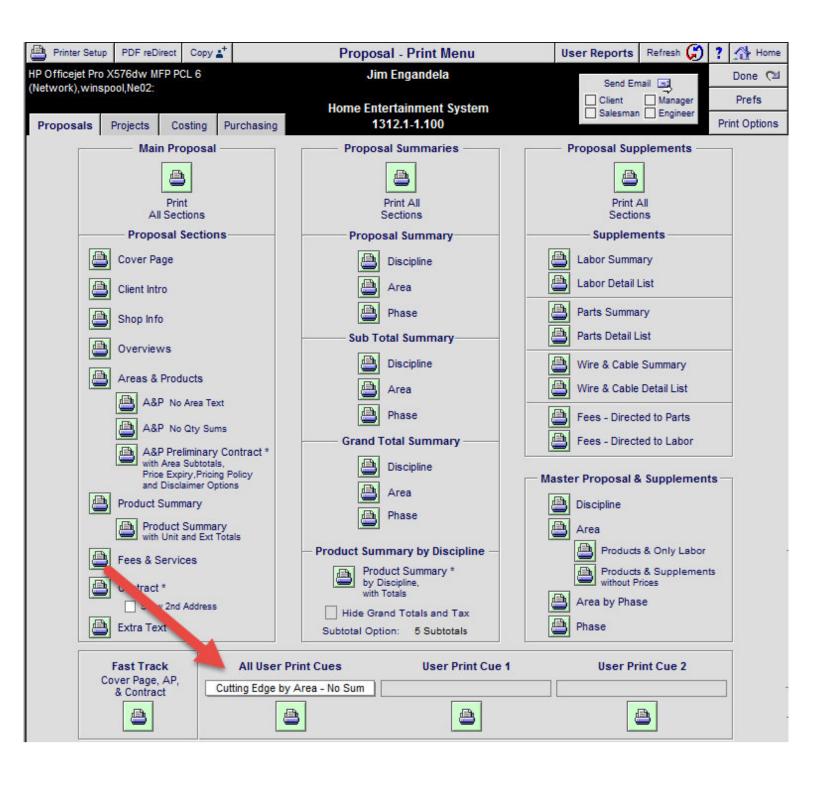
Enhancement: Product Library/Wire Supplements: Room Qty Override

You can now Check the Room Qty box and the Qty will automatically be set to the Proposal Room Run Qty when you add this wire to a Proposal.



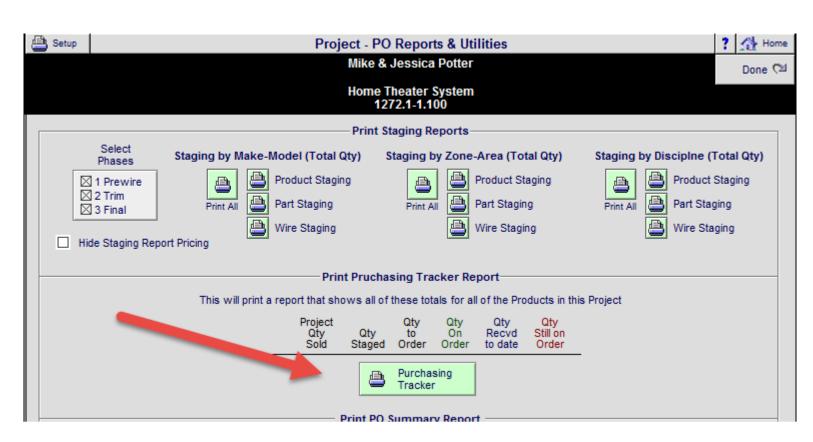
Enhancement: Proposal/Print Menu: Cutting Edge Print Cue

Does not include the Product Summary Report



Enhancement: Project/Purchase Order/Reports/PO Staging Report: Add Qty to Order to Report


Q Show All Q Ph	ase 1 2 3	Purchase	Orders - All - 2	23 Products		PO WO	SI 🕶	▲ 🗷 🗷	? 🏦	Home
PO Reports & Utilities		John & Ma		B	To Order		Create PO		te Leave 🖄	
PO Products PO Pa	PO Wire	Sum Proj Orphan	-1.100	Produc	ts 27 bal Buy Pk		1200	ito Set O Qty	Q View P.O.'s	
Zone - Area	Solu Delivered	Make : Model CO# Updated — Maste		It-x Vendor ?	Qty On Hand	Order	PU	Ordered	de - PO Sta Recvd to date	itus B/O
3	1 ea	Klipsch : RC-35 6/2/2011 \$2	Black Ash 210.00 \$210.00	Klipsch Audio	-2	1				
3	2 ea	■ Klipsch : RF-35 6/2/2011 \$2	Black Ash 82.50 \$262.50	Klipsch Audio	-4	2				
3	2 ea	Klipsch : RS-7 6/2/2011 \$2	Matte \$236.50	Klipsch Audio	-4	2				
3	1 ea	Klipsch : RSW-10 6/2/2011 \$5	Black Ash 325.00 \$525.00	Klipsch Audio	0	1				
2	1 ea	Linn : 5101 Personal Handso 6/2/2011 \$2	et Black 234.00 \$234.00	\$234.00	2	0	- 100	1	1	0



6/4/2015	EME Audio & Video Purch Joh Home E	Page 1					
Phase-Class	Make-Model-SKU-Finish-Description	Project Qty Sold	SCPS Qty Staged	Qty to Order	Qty On Order	Qty Recvd to date	Qty on Back Order
2 Trim Product	Linn : Diskreet-Rd : White	1 pr		2			
2 Trim Product	Linn : Diskreet-Rd : White	1 pr		2			
2 Trim Product	Sonance : CR201 : 91804	2 ea		2			
2 Trim Product	Sonance : VC60R	1 ea		1			
2 Trim Product	Linn: 5101 Personal Handset: Black	1 ea			1	1	
2 Trim	Linn : Knekt RCU : White	1 ea		4			

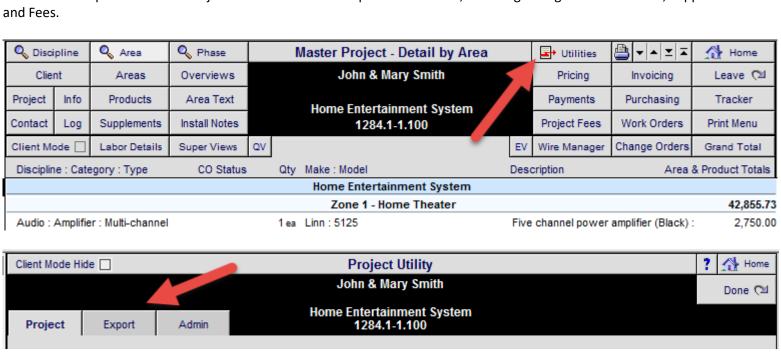
Enhancement: Project/Purchase Order/PO: Add SKU Number to PO





Enhancement: Project/Utility/Export: Export Project to Excel including Products, Parts, Wire, Fees

You can now Export the Entire Project to a file that can be opened with Excel, including Change Order Products, Supplements and Fees.







Impact GraphicsDraw! Data Export - Help guides are on the GraphicsDraw screen.

Example of file name produced. GD_OrgChart_1296.1-1.100.tab



Export Project Data - By Discipline



Export Project Data - By Area

This utility will export this Proposal/Project and let you name the file.



Export Project Data - By Phase



Export this Project as a dbf File

This utility will export **Only Products** in this Project Products, into a file you can open with Excel.

Export includes these Product Fields
QTY - UNIT - MAKE - MODEL - QB_SKU - DESCRIPTION - FINISH
DISCIPLINE - CATEGORY - TYPE - CLASS - PHASE
UNIT_COST - UNIT_SELL - Ext_SELL - UNIT_LABOR - TAX



Export this Project as a dbf File

This utility will export All Products, Wire, Parts and Labor in this Project, into a file you can open with Excel.

Export includes these Product Fields
QTY - UNIT - MAKE - MODEL - QB_SKU - DESCRIPTION - FINISH
DISCIPLINE - CATEGORY - TYPE - CLASS - PHASE
UNIT_COST - UNIT_SELL - Ext_SELL - UNIT_LABOR - TAX

SCPS 11.8v4 Upgrade New Features, Enhancements and Fixes 5-5-2015

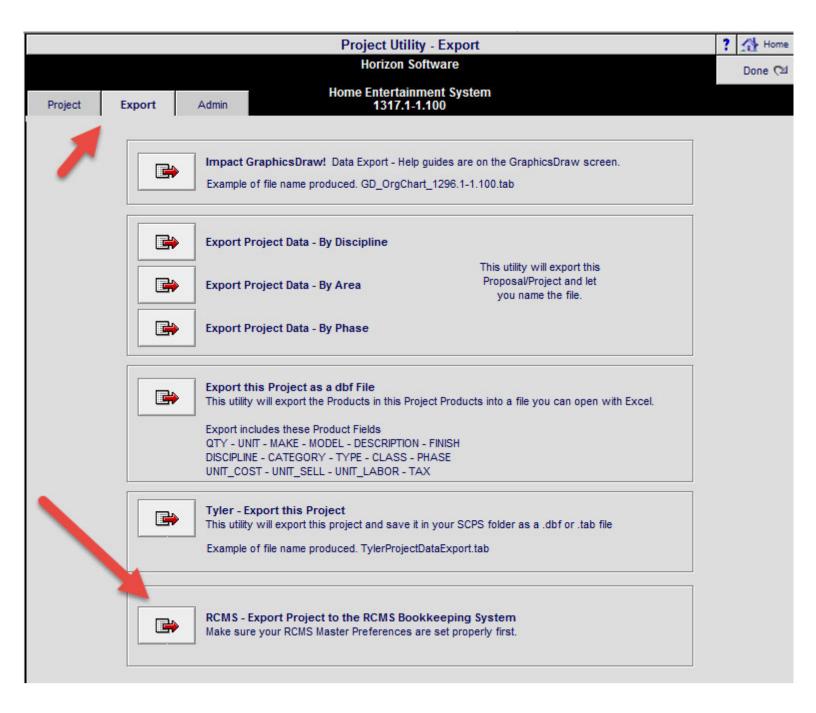
Enhancement: RCMS: Project/Upload to RCMS Post Screen expansion

Additional columns and fields have been added to the RCMS Post screen to enable users to review all of the necessary information before posting a Project into RCMS.

	RCMS Utility - Post SCPS Project to RCMS												
Post	one (1317.1-1.100						Post to	one (M
	UNCOMES Set the Order Location and Deliver Locations if necessary												ncel
	incer						<u> </u>					Cuil	Tag
													pplements Delete
Order	Deliv	er Minor Hold Dept <u>Classification</u>	Qty Make I	D Make	Model	Description	Extended Sell Tax Code	RCMS Tax Code Install PZ Master Prefs Phase # Date	Labor Amt Phase 1	Labor Amt Phase 2	Labor Amt I Phase 3		
07		NCS Product	3 GRA	Grado	BLACK	Cartridge	\$119.85 T Taxable	3 7/27/2015	111111111	111000 E	-		
07		TTU Product	2 SON	Sony	PSLX350H	Turntable	\$399.9 T Taxable	3 7/27/2015					i
07		TTU Product	2 SON	Sony	PSLX350H	Turntable	\$399.9 T Taxable	3 7/27/2015			-		
07	07	☐ ERC Product	1 SON	Sony	TCKA1ESA	Tape deck	\$299.95 T Taxable	3 7/27/2015			1		
07	07	AMI Part	1 ACO	Audio Control	RACKMOUNTS	Rackmounts	\$24.95 T Taxable	3 7/27/2015			1	100	
07	07	AMI Part	3 BOS	Bose	26232	Wall plate	\$149.85 T Taxable	3 7/27/2015			1	100	
07	07	AMI Part	2 CAS	Case Logic	MPC1	Mp3 armband case	\$19.98 T Taxable	3 7/27/2015			1	100	
07	07	APC Pre-Cut Wire &	2 MON	Monster Cable	GSRB	102555 intcon	\$4 T Taxable	3 7/27/2015			1	100	
07	07	APC Pre-Cut Wire &	2 MON	Monster Cable	I10012M	*intcon	\$139.9 T Taxable	3 7/27/2015			1	100	
07	07	AWI Bulk Wire & Cable	120 MON	Monster Cable	AUDIODAT	103451	\$240 T Taxable	3 7/27/2015			1	100	
07	07	AWI Bulk Wire & Cable	100 MON	Monster Cable	DS350C5EZ1000TA	100998 tan cat-5	\$20 T Taxable	3 7/27/2015			1	100	
07	07	AWI Bulk Wire & Cable	50 MON	Monster Cable	MCTS350	103462	\$150 T Taxable	3 7/27/2015			1	100	
07	07	□ NQL Labor	0:00:00 FLA	FLA	CUSLAB	CUSTOM INSTALL	\$0 E Exempt		0	0	0 1	100	
07	07	NQL Labor	0:00:00 FLA	FLA	CUSLAB	CUSTOM INSTALL	\$0 E Exempt		0	0	0 1	100	
07		□ NQL Labor	0:00:00 FLA	FLA	CUSLAB	CUSTOM INSTALL	\$0 E Exempt		0	0	0 1	100	
07		□ NQL Labor	2:00:00 FLA	FLA	CUSLAB	CUSTOM INSTALL	\$120 E Exempt	1 5/28/2015	120	0	0 1	100	
07		□ NQL Labor	4:00:00 FLA	FLA	CUSLAB	CUSTOM INSTALL	\$320 E Exempt	2 6/27/2015	0	320	0 1	100	
07		□ NQL Labor	6:00:00 FLA	FLA	CUSLAB	CUSTOM INSTALL	\$600 E Exempt	3 7/27/2015	0	0	600 1	100	
07	07	NQL Labor	0:30:00 FLA	FLA	CUSLAB	CUSTOM INSTALL	\$25 E Exempt	3 7/27/2015	0	0	25 1	100	
07		NQL Labor	1:00:00 FLA	FLA	CUSLAB	CUSTOM INSTALL	\$60 E Exempt	3 7/27/2015	0	0	60 1	100	
07		NQL Labor	0:10:00 FLA	FLA	CUSLAB	CUSTOM INSTALL	\$10 E Exempt	3 7/27/2015	0	0	10 1	100	
07		□ NQL Fee	1 FLA	FLA	CUSLAB	CUSTOM INSTALL	\$92.62 E Exempt	1 5/28/2015			1	100	
07	07	□ NQL Fee	1 FLA	FLA	CUSLAB	CUSTOM INSTALL	\$34.17 E Exempt	1 5/28/2015			1	100	

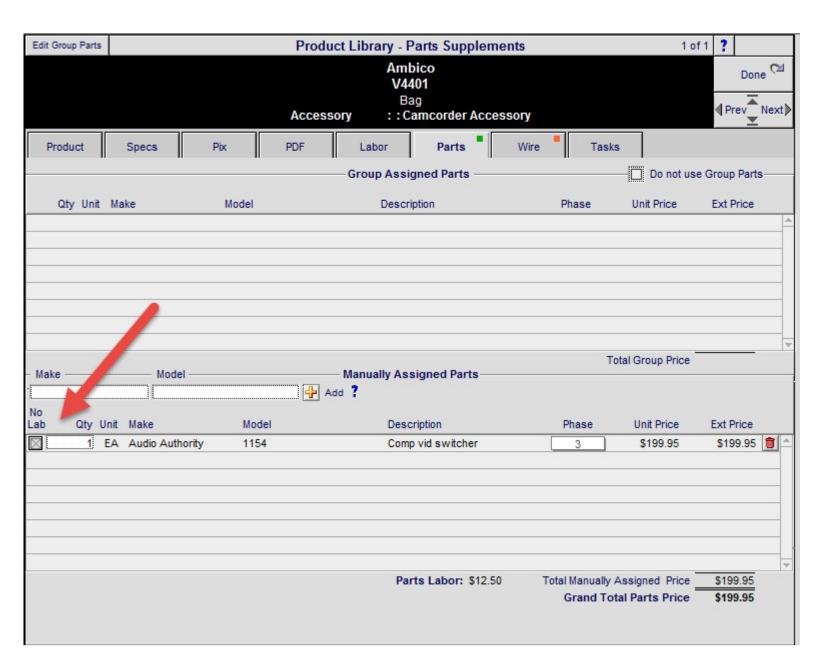
Enhancement: RCMS: Project/Utility/Export: Manual Upload to RCMS button

In additional or instead of using the Automatic Upload to RCMS feature in Master Prefs/Bookkeeping/RCMS, users can now choose to Manually start the Upload to RCMS process from within any Project.



Enhancement: Product Library/Parts: No Labor Option

Like Wire Supplements, you can now choose to Not Add Parts Labor to a Proposal, by checking the No Lab box on a Part Supplement attached to a Product in the Product Library



Fix: Supplement Navigation from Proposal Products screens

When navigating to the Parts, Wire and Task supplements from the Proposal Products screen, you were directed to a different Proposal or Project.

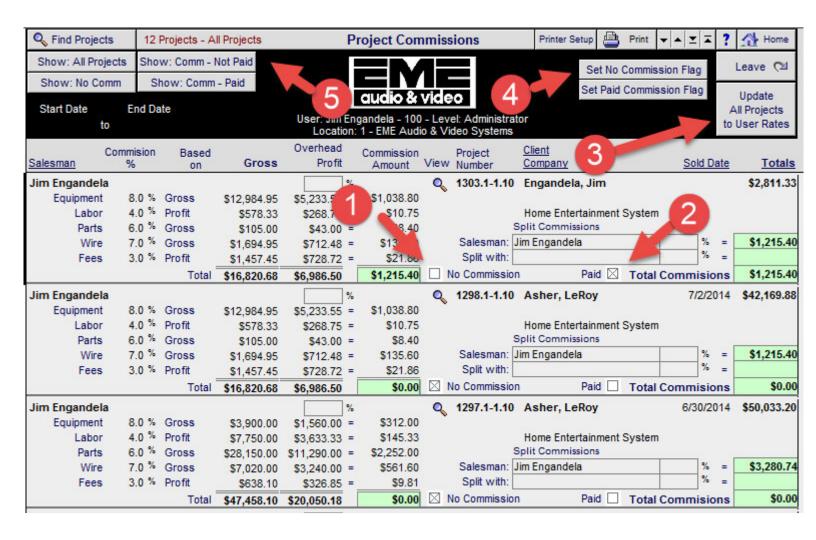
This has been corrected.



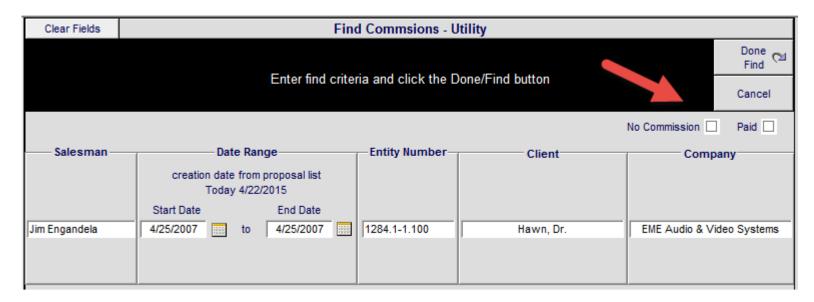
SCPS 11.8v3 Upgrade New Features, Enhancements and Fixes 5-5-2015

Enhancement: Project Manager/Commissions: Improve Speed and Functionality

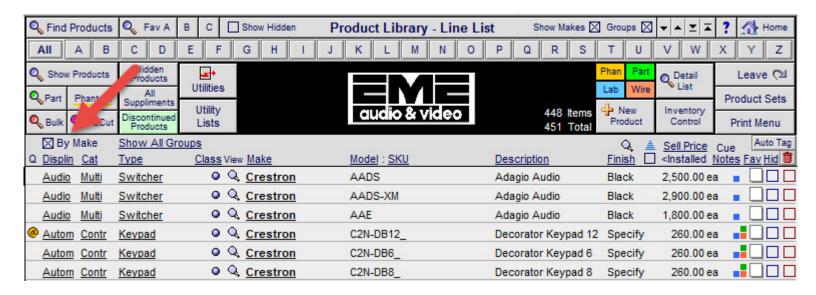
- 1. Checking the "No Commission" box will remove the commission amount from that Project.
- 2. Checking the "Paid" box will remove this Project from the search criteria.
- 3. When Updating the Projects to the Master Preferences-User Commission Rates, you now can choose to Update All Projects or only the Projects showing in the List.
- 4. Clicking the Set No Commission Flag or Paid Flag will check or uncheck all of boxes showing in the List. Find the Projects you want prior to using these.
- 5. A number of Find buttons based on different criteria are now available and the number of Projects and Find Criteria is displayed in the header.



The Find Projects has been redesigned to make it easier to select the desired Find criteria. You can also check the "No Commission" or " Paid" check boxes to filter the search.

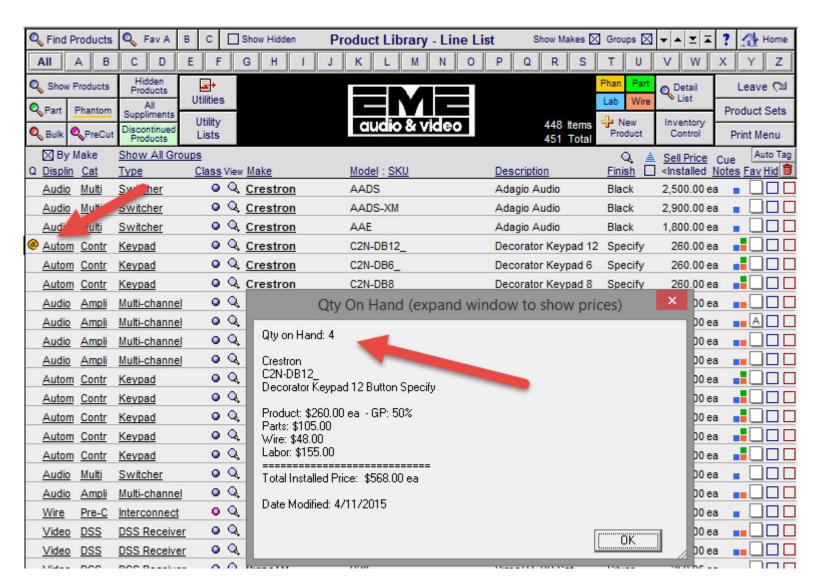


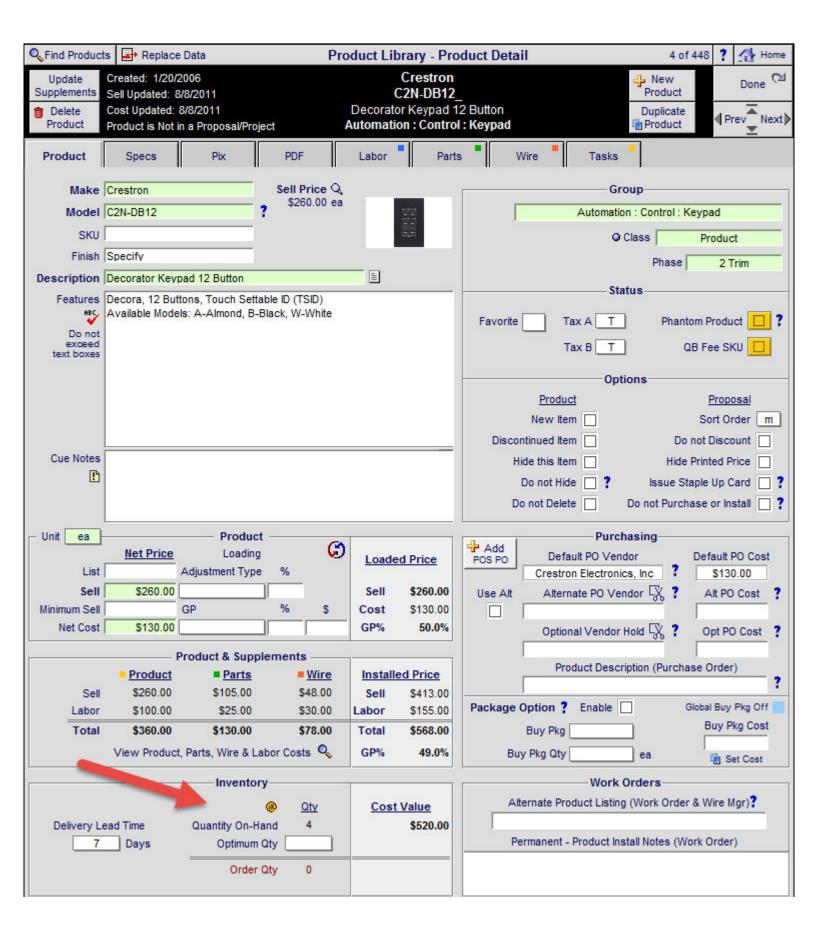
If you check the "By Make" box, when you click an underlined Discipline in the Product List, you will get all of the Products in that Discipline, but only for the Make of the Product you clicked on and not All Makes for that Discipline.



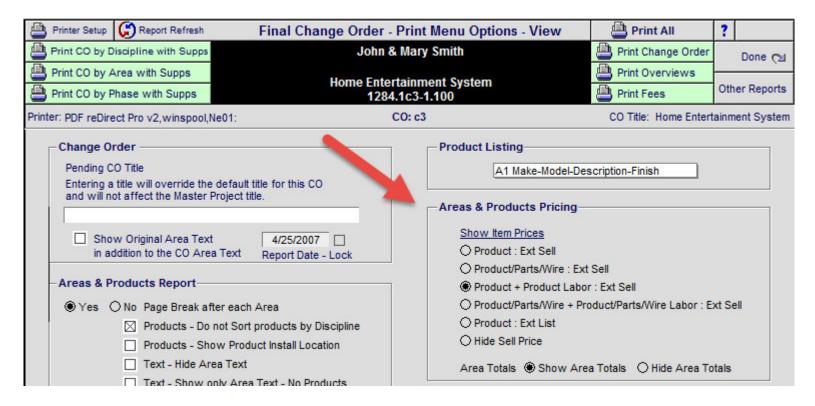
Enhancement: Product Library: Display Quantity On Hand icon and Product Info pop up

If you use the SCPS Inventory Module and there is a Quantity on Hand for a Product, an Icon will appear on that Product. If you click on the Icon you will get a pop up with the Quantity on Hand and other details for that Product.





You now can change the Areas and Products Pricing Option on Final Change Orders. If they are different than the Master Project settings, they will be changed to the Master Project setting when you go to the Print Menu in the Master Project. This ensures that the Final Changer Order Products that appear on the Master Project reports behave consistently with the Master Project settings.

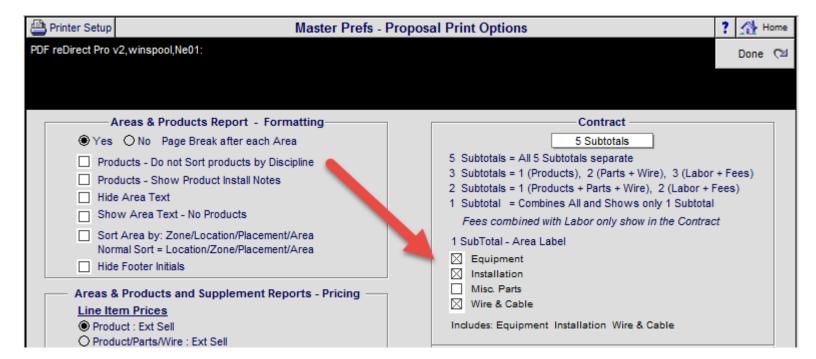


SCPS 11.8v2 Upgrade New Features, Enhancements and Fixes 5-5-2015

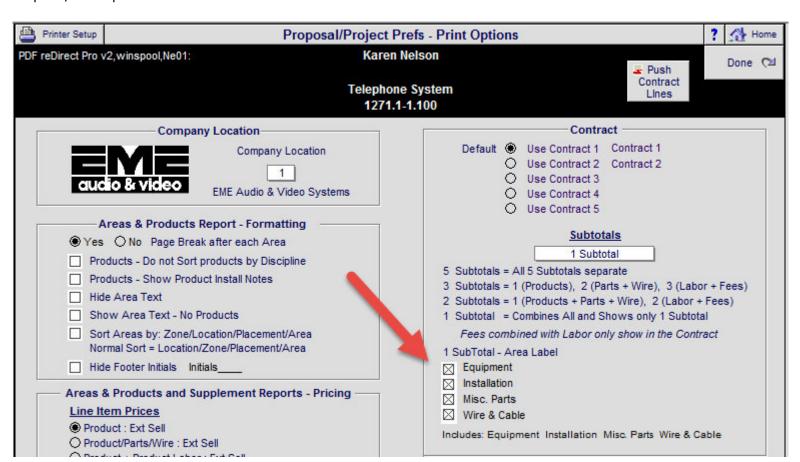
Enhancement: Proposal/Print Menu: 1 Subtotal - Area Label Options

Users can change the 1 Subtotal - Area Label by checking the Label subtotals. This Option can be set in Master Prefs/Proposals/Print Options and in Proposals/Print Menu/Print Options for specific Proposals. Un-Checking all of boxes completely removes the Area Label from all reports.

Master Prefs/Proposal Print Options



Proposal/Print Options



Area 1 Subtotal display

Zone 2 - Living Room

Home music systems require careful design and installation to achieve their maximum hi-fidelity potential. music is the communication of emotion. a great stereo must sound pleasant and be emotionally involving, to achieve this care must be taken in matching and tuning each component so that the whole system will perform in harmony with the music, frequency response, sound pressure levels, imagery, tonal balance and distortion are a few of the parameters that are taken into consideration and adjusted for maximum performance.

	Qty	Ext. Price
Audio		
Linn : Classik Movie Di : Integrated multi-channel DVD-CD player/tuner/preamp/power amplifiers : Black	1 ea	\$5,193.50
Klipsch: RS-7: Reference Surround Speaker: Matte Black	2 ea	\$1,170.00
Klipsch : RC-35 : Center Channel Speaker : Black Ash	1 ea	\$518.70
Kn, h: RF-35 : Reference Tower Speaker : Black Ash	2 ea	\$1,297.40
Linn: N Floor-standing loudpeakers: pair: Black	1 pr	\$2,405.00
Klipsch : RSW- Reference Subwoofer : Black Ash	1 ea	\$1,300.00
_	Zone 2 - Living Room	\$15,176.35

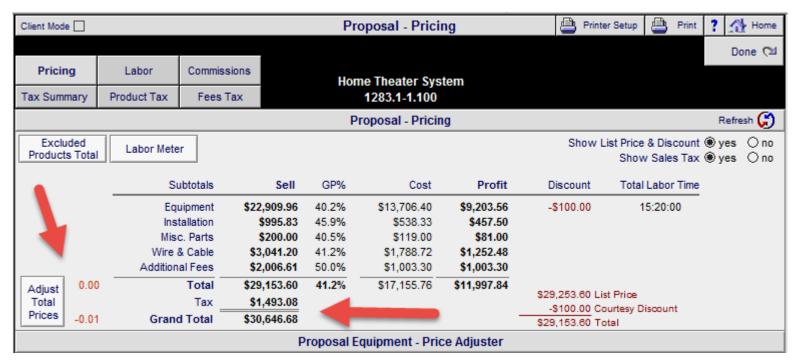
Includes: Equipment, Installation, Misc. Parts, Wire & Cable

SCPS 11.8v1 Upgrade New Features, Enhancements and Fixes 4-6-2015

Enhancement: Proposal/Pricing: Pricing Adjuster to compensate for rounding

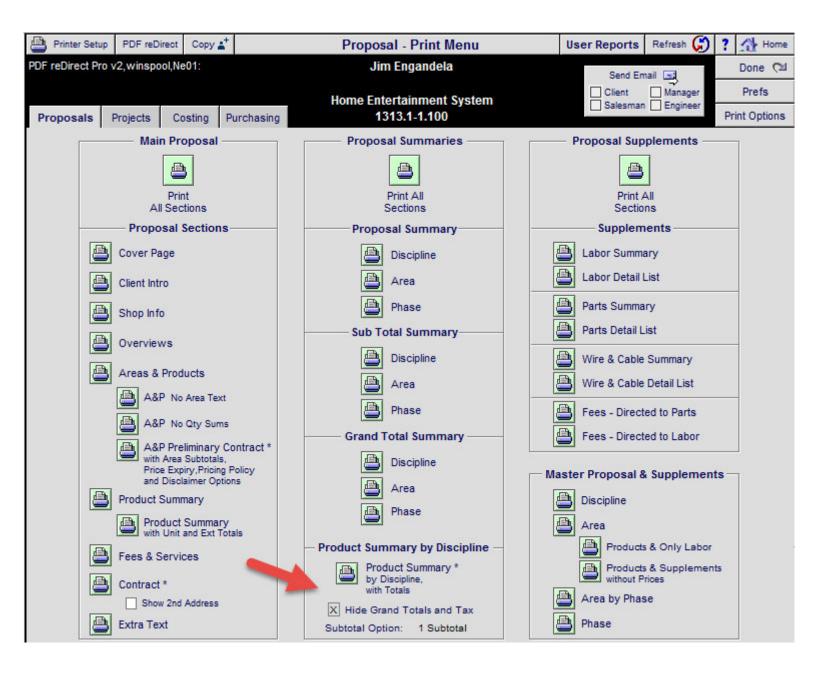
You can now add or subtract from the Proposal Subtotal and Grand Total to compensate for the rounding that sometimes occurs.

Q Disci	ipline	Q Area	Q Phase			Proposal - Detail by Area		Utilities	~	<u>. </u>	=	?	∰ Home
Clie	nt	Areas	Overviews			Hayes Callahan		Pricing	- 1	nvoi	cin	9	Leave <™
Project	Info	Products	Area Text			Home Theater System		Payments	Pı	ırch	asi	ng	Tracker
Contact	Log	Supplements	Install Notes			Home Theater System 1283.1-1.100	4	Project Fees	Wo	ork C	rde	ers	Print Menu
Client Mo	ode 🗌	Labor Details	Super Views	QV				Wire Manager	Cha	nge	Or	ders	Grand Total
Discipline : Category : Type			(Qty	Make : Model	Description Area		& Product Totals					
Home Theater System													
						Zone 1 - Home Theater							27,146.99
Audio:	Audio : Amplifier : Multi-channel 1 ea Linn : 5125 Five channel power amplifier (Black) :				: 2,750.01								
Audio:	Speake	r : Bookshelf		5	5 pr	Linn : Katan	Bookshelf loudpeakers: pair : Black		4,975.00				
Audio:	Speake	r : Powered Sub	woofer	1	1 ea	Linn : Melodik	Aktive isobarik bass extension		Aktive isobarik bass extension		4,950.00		
Video:	Display	: DLP Video Proj	jector	1	1 ea	Runco: CL-610	DLP Projector		DLP Projector		7,995.00		
Video:	ideo : Source : DVD Player 1 ea Sony : DVP-NS999ES Progressive Scan DVD Player : Black		1,099.95										
Automa	tion : Re	emote : Handheld	Remote	1	1 ea	Linn: 5101 Personal Handset	Universal learning remote: Black		390.00				
Automa	tion : Co	ontrol: Keypad		1	1 ea Linn : Knekt RCU Knekt room control un		Knekt room control unit: White			750.00			





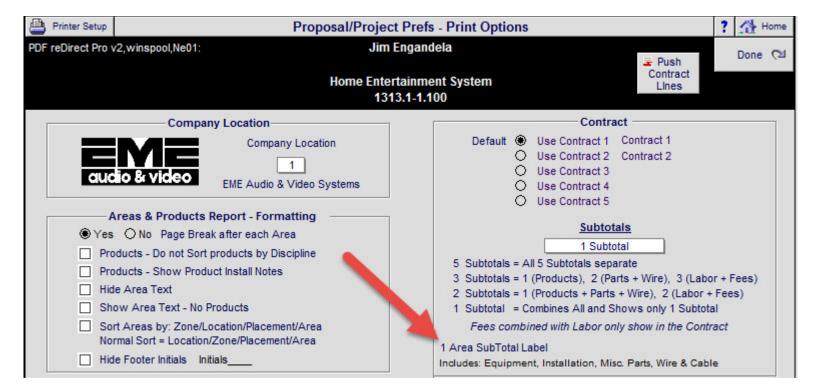
Enhancement: Proposal/Print Menu: Product Summary Report 1-2-3-5 Subtotals
When you set the Print Options to show 1, 2, 3 or 5 Subtotals the Product Summary Report now shows those Subtotal settings.
Currently the 1 and 5 subtotals work and the 2 and 3 subtotals are under development.



Enhancement: Proposal/Pricing Menu/Print Options: 1 Area Subtotal Label

When selecting the 1 Subtotal Option, a Label indicating that the Single Area Subtotal Includes Equipment, Installation Parts and Wires will appear next to the Area Subtotal on Proposal Reports.

The label is based on your Subtotal Labels.



Home Entertainment System for Jim Engandela



Areas & Products

Attic

This area includes the following products and features.

Dual telephone jacks will be provided, these jacks will be connected directly to the main terminal block and consist of 8 conductors each, these dual jacks will enable expandability for future video distribution.

A quality front projection to will have a clear and realistic picture. flesh tones and color quality will be natural and easy to view for long periods of time. image depth of field and spaciousness will draw the viewers attention into the picture for maximum involvement.

A quality front projection to will have a clear and realistic picture. flesh tones and color quality will be natural and easy to view for long periods of time. image depth of field and spaciousness will draw the viewers attention into the picture for maximum involvement.

Qty Ext. Price

Audio

Crestron: AADS: Adagio Audio Distribution System: Black
1 Sources 1-4: (16) RCA female, Tuner Out-A: (2) RCA female,
Tuner Out-B: (2) RCA female, Net 1-6: (6) 4-pin 3.5mm
detachable terminal blocks, IR Out 1-4: (4) 3.5mm TRS
mini-phone jack, IR/Serial port, COM A: (1) DB9 male,
bidirectional RS-232 port, Computer: (1) 6-pin RJ11 female,
bidirectional RS-232 comp. Acconsole port, LAN: (1) 8-wire
RJ45 w/ 2 LED indicators, Net. 4-pin 3.5mm detachable
terminal blocks, Rooms 1-6: (12) 2-p. 7.62mm detachable
terminal blocks, power amplifier outputs, Ant: (2) IEC 169-2
coaxial, AM Ant: (2) 2-pin spring-loaded termin.

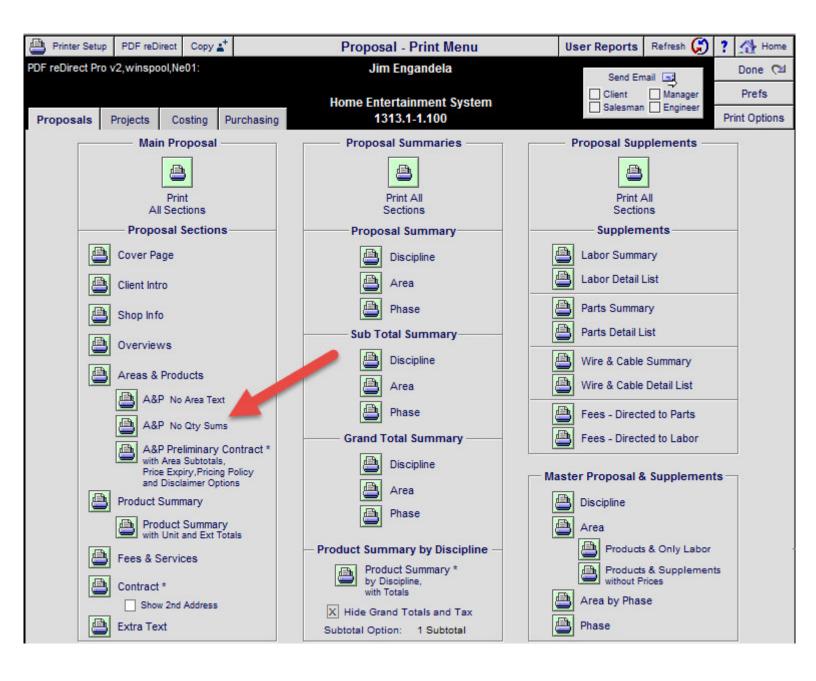
Attic

2 ea

\$5,090.00

\$5,000.00

nhancement: Proposal/Pricing Menu/Areas & Products - No Qty Sums	
ccasionally it is desirable to show each "Like Kind" product in the Areas & Products report as a separate Line Item instead of a ngle line item for "Like Kind" products with a total qty	
	ı
	1



Areas & Products

Attic

This area includes the following products and features.

Dual telephone jacks will be provided, these jacks will be connected directly to the main terminal block and consist of 8 conductors each, these dual jacks will enable expandability for future video distribution.

A quality front projection to will have a clear and realistic picture. flesh tones and color quality will be natural and easy to view for long periods of time. image depth of field and spaciousness will draw the viewers attention into the picture for maximum involvement.

A quality front projection to will have a clear and realistic picture. flesh tones and color quality will be natural and easy to view for long periods of time, image depth of field and spaciousness will draw the viewers attention into the picture for maximum involvement.

draw the viewers attention into the picture for maximum involvement.		
	Qty	Ext. Price
Audio		
Crestron: AADS: Adagio Audio Distribution System: Black 1 Sources 1-4: (16) RCA female, Tuner Out-A: (2) RCA female, Tuner Out-B: (2) RCA female, Net 1-6: (6) 4-pin 3.5mm detachable terminal blocks, IR Out 1-4: (4) 3.5mm TRS mini-phone jack, IR/Serial port, COM A: (1) DB9 male, bidirectional RS-232 port, Computer: (1) 6-pin RJ11 female, bidirectional RS-232 computer console port, LAN: (1) 8-wire RJ45 w/ 2 LED indicators, Net: (2) 4-pin 3.5mm detachable terminal blocks, Rooms 1-6: (12) 2-pin 7.62mm detachable termnal blocks, power amplifier outputs; FM Ant: (2) IEC 169-2 coaxial, AM Ant: (2) 2-pin spring-loaded terminals	1 ea	\$2,500.00
Crestron: AADS: Adagio Audio Distribution System: Black 1 Sources 1-4: (16) RCA female, Tuner Out-A: (2) RCA female, Tuner Out-B: (2) RCA female, Net 1-6: (6) 4-pin 3.5mm detachable terminal blocks, IR Out 1-4: (4) 3.5mm TRS mini-phone jack, IR/Serial port, COM A: (1) DB9 male, bidirectional RS-232 port, Computer: (1) 6-pin RJ11 female, bidirectional RS-232 computer console port, LAN: (1) 8-wire RJ45 w/ 2 LED indicators, Net: (2) 4-pin 3.5mm detachable terminal blocks, Rooms 1-6: (12) 2-pin 7.62mm detachable termnal blocks, power amplifier outputs; FM Ant: (2) IEC 169-2 coaxial, AM Ant: (2) 2-pin spring-loaded terminals	1 ea	\$2,500.00

Attic

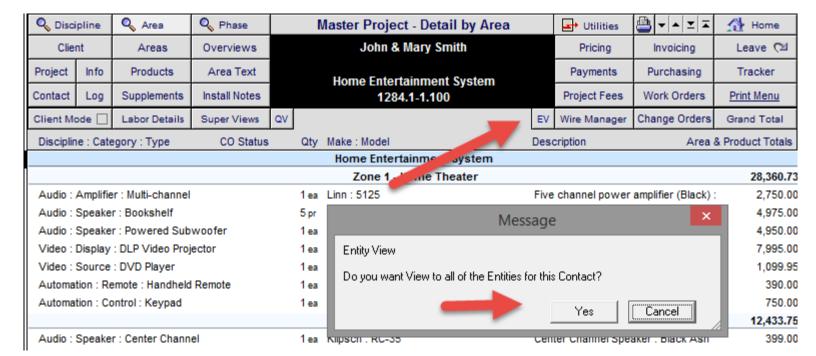
\$5,090.00

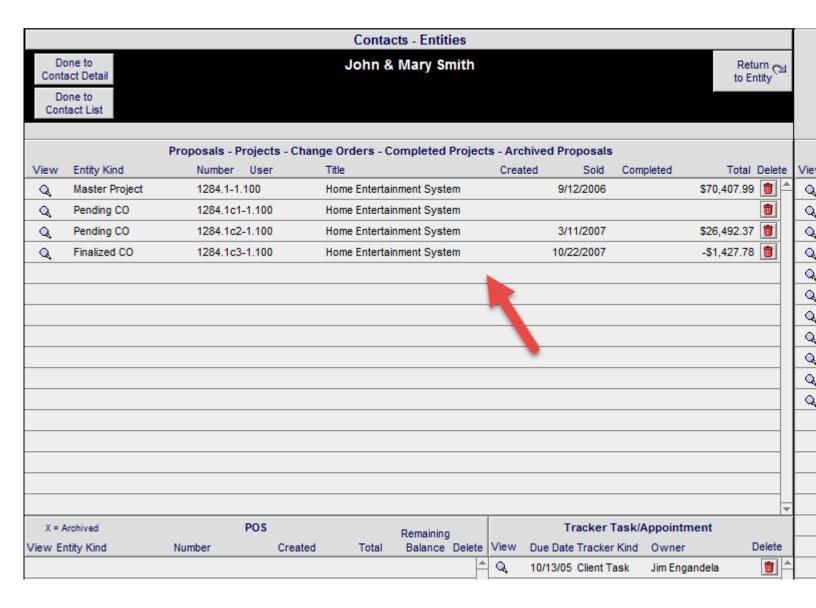
Includes: Equipment, Installation, Misc. Parts, Wire & Cable

Enhancement: Proposal/Entities: View Entities from Proposal or Project

You can now View all of the Entities associated with a Proposal or Project by using the EV button (Entity View).

You can then either return to the Entity you came from or pick another Entity or go to the Contact Detail/List screens

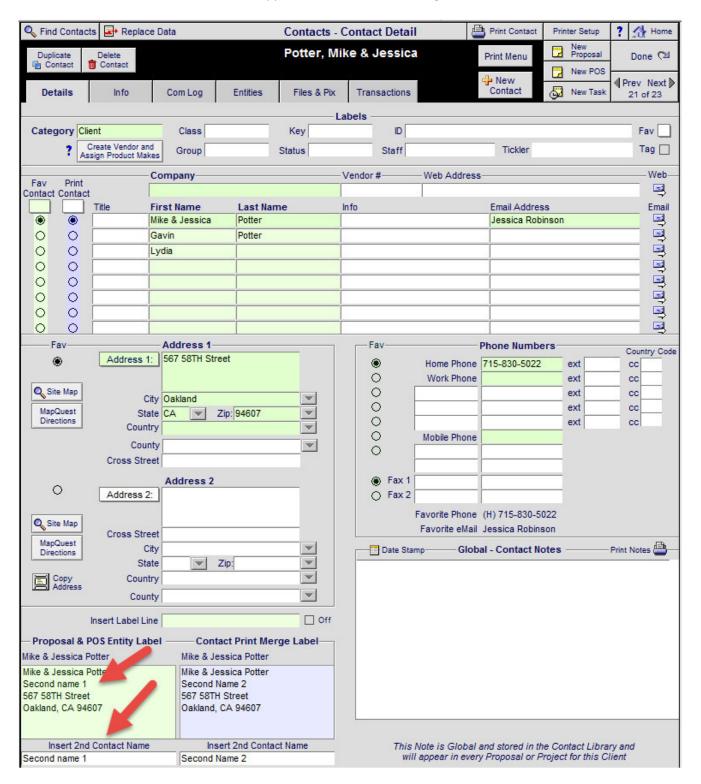




Enhancement: Proposal-Contact: Second Client Name

You can now add a second Client name to a Contact and it will appear on the Proposal Cover Page for that Client.

You can also have a second Client name appear on the Contact Mailing Label as well.





SECURITY SYSTEM

Version 1

Designed and Prepared for

Mike & Jessica Potter Second name 1 567 58TH Street Oakland, CA 94607

(H) 715-830-5022 Jessica Robinson

Jim Engandela President

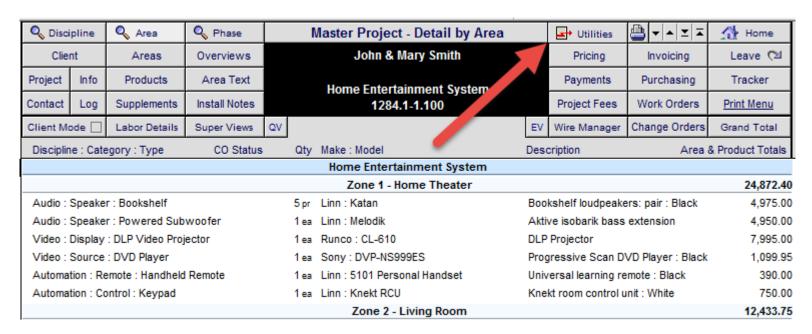


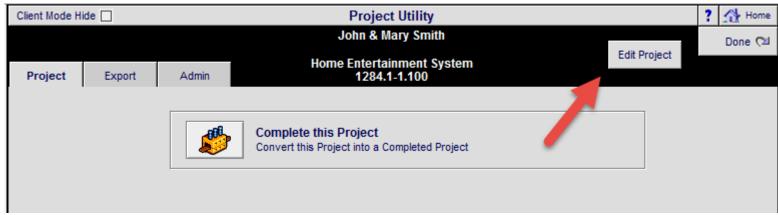




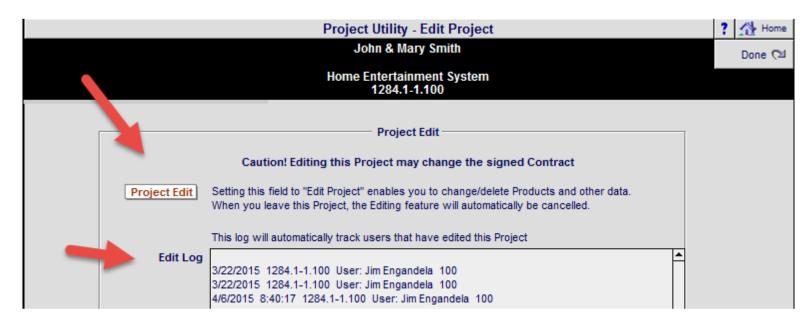
Enhancement: Project: Edit All Screens & Delete Products & Supplements

Projects and Final Change Orders can now be Edited by Administrators with Access Rights

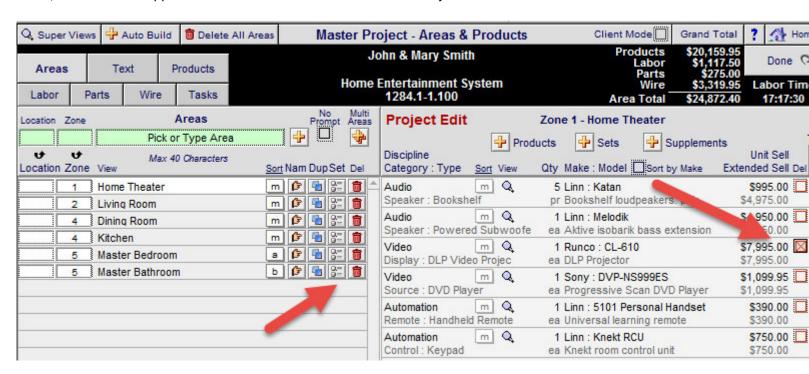


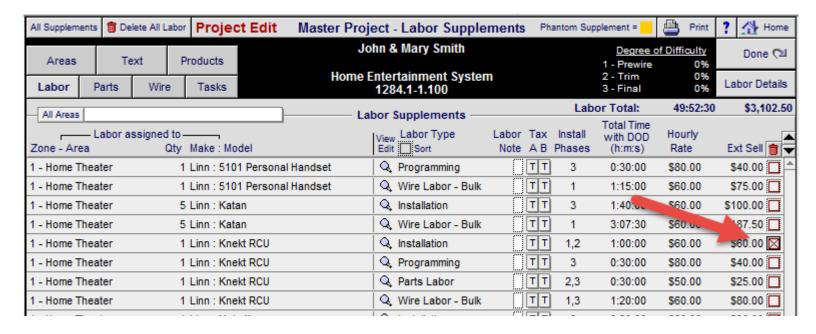


The Edit Mode Log keeps track of Administrators that have Edited a Project or Final Change Order



Areas, Products and Supplements can be Added and Deleted in the Project Edit Mode

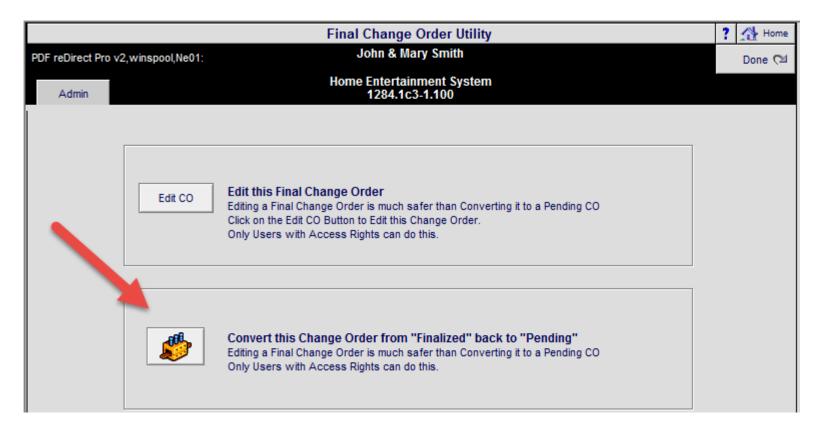




Enhancement: Project/Final Change Orders Converted into Pending Change Orders

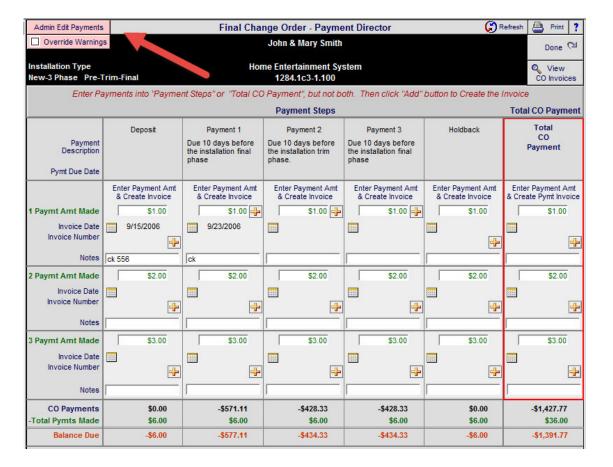
Final Change Orders can now be converted into Pending Change Orders





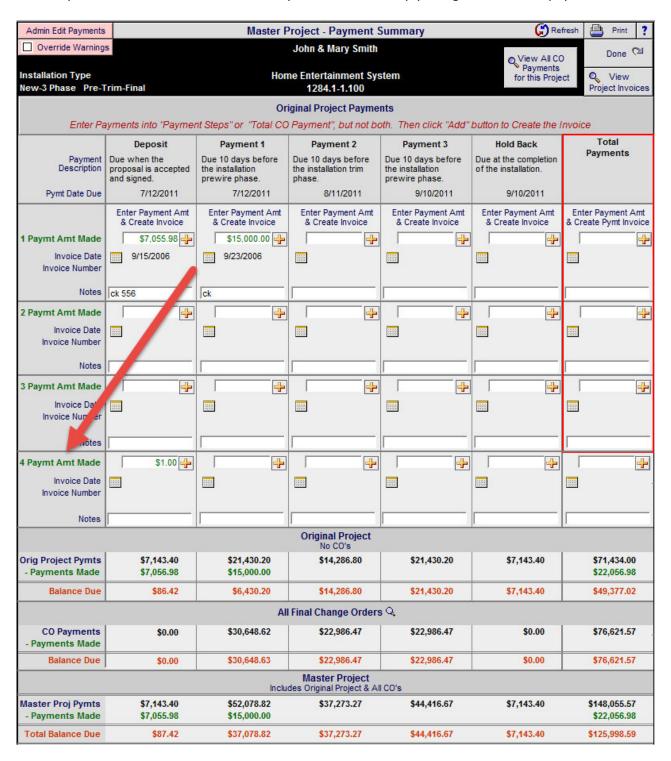
Enhancement: Project/Final Change Order/Payments: Edit Payments screen

Administrators can now manually edit the Final Change Order Payments, just like they can do with the Project Payments.



Enhancement: Project/Payments: Add 4th Payment row

A 4th Payment row has been added to the Payment screen to help you log in more client payments



Enhancement: Project Manager/Product History: Add Install Labor and Export Routine

The Unit Install Labor Time for each Product is now displayed and an Export routine added that will create a dbf file that can be opened with Excel or imported into other programs.

Sort All Products 75 Prod	ducts		History of Product	ts Sold	
	Export oducts	in Project	on Underlined Text to Fine s, Completed Projects & //Print Report for total Qty	Final Change Order	s.
Date Sold Project (Client/Company	Make	Model	Discipline	Type
9/12/2006 1268.1-1.100	Dana Berkow	Klipsch	RC-35	<u>Audio</u>	Center (
9/12/2006 1284.1-1.100 J	John & Mary Smith	Klipsch	RC-35	<u>Audio</u>	Center (
9/12/2006 1268.1-1.100	Dana Berkow	Klipsch	RF-35	<u>Audio</u>	Floor
9/12/2006 1284.1-1.100 J	John & Mary Smith	Klipsch	RF-35	<u>Audio</u>	Floor
9/12/2006 1268.1-1.100	Dana Berkow	Klipsch	RS-7	Audio	Bookshe
9/12/2006 1284.1-1.100 J	John & Mary Smith	Klipsch	RS-7	Audio	Booksh
9/12/2006 1268.1-1.100	Dana Berkow	Klipsch	RSW-10	Audio	Powere
9/12/2006 1284.1-1.100 J	John & Mary Smith	Klipsch	RSW-10	Audio	Powere
9/12/2006 1268.1-1.100	Dana Berkow	Linn	5101 Personal Handset	Automation	Handhe
9/12/2006 1284.1-1.100 J	John & Mary Smith	Linn	5101 Personal Handset	Automation	Handhe
9/12/2006 1285.1-1.100 1	Mike & Jessica Potter	Linn	5101 Personal Handset	Automation	Handhe

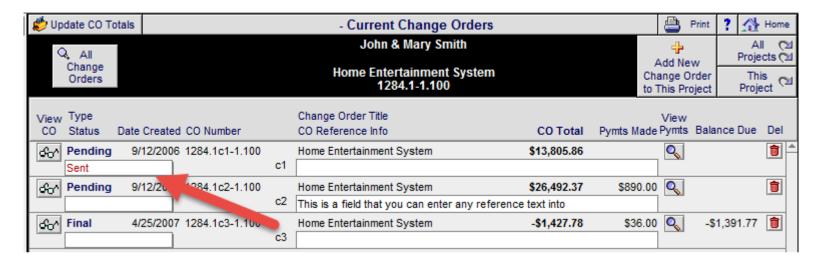
3/4/2015	EME Audio & Video Systems - Confidential Report History of Products Sold					
Project	Date Sold Make	Model	Unit Labor	Qty	Unit Sell Price	
1268.1-1.100 Dana Berkow	9/12/2006 Klipsch	RC-35	0:20:00	1 ea	\$399.00	
1284.1-1.100 John & Mary S	9/12/2006 Klipsch Smith	RC-35	0:20:00	1 ea	\$399.00	
		To	otal Qty & Price	2 ea	\$798.00	
1268.1-1.100 Dana Berkow	9/12/2006 Klipsch	RF-35	2:00:00	2 ea	\$499.00	
1284.1-1.100 John & Mary S	9/12/2006 Klipsch mith	RF-35	2:00:00	2 ea	\$499.00	
		To	otal Qty & Price	4 ea	\$1,996.00	
1268.1-1.100 Dana Berkow	9/12/2006 Klipsch	RS-7	0:20:00	2 ea	\$450.00	
1284.1-1.100 John & Mary S	9/12/2006 Klipsch Smith	RS-7	0:20:00	2 ea	\$450.00	
		To	otal Qty & Price	4 ea	\$1,800.00	
1268.1-1.100 Dana Berkow	9/12/2006 Klipsch	RSW-10	0:30:00	1 ea	\$1,000.00	
1284.1-1.100 John & Mary S	9/12/2006 Klipsch mith	RSW-10	0:30:00	1 ea	\$1,000.00	
•		_			*******	

Exported Product Data imported into Excel

ZL_DATECRE	ZI_PROPFUL	ZI_PROPNAM	PD_MAKE_LO	PD_MODEL_L	PD_DEPT_LO	PD_TYPE	PD_0
9/12/2006	1268.1-1.100	Dana Berkow	Linn	5101 Personal Handset	Automation	Handheld Remote Control	
9/12/2006	1268.1-1.100	Dana Berkow	Linn	5125	Audio	Multi-channel	
9/12/2006	1268.1-1.100	Dana Berkow	Linn	Melodik	Audio	Powered Subwoofer	
9/12/2006	1268.1-1.100	Dana Berkow	Linn	Katan	Audio	Bookshelf	
9/12/2006	1268.1-1.100	Dana Berkow	Linn	Knekt RCU	Automation	Keypad	
9/12/2006	1268.1-1.100	Dana Berkow	Runco	CL-610	Video	DLP Video Projector	
9/12/2006	1268.1-1.100	Dana Berkow	Sony	DVP-NS999ES	Video	DVD Player	
9/12/2006	1268.1-1.100	Dana Berkow	Linn	Classik Movie Di	Audio	Surround Receiver	
9/12/2006	1268.1-1.100	Dana Berkow	Linn	Ninka	Audio	Floor	
9/12/2006	1268.1-1.100	Dana Berkow	Klipsch	RC-35	Audio	Center Channel	
9/12/2006	1268.1-1.100	Dana Berkow	Klipsch	RF-35	Audio	Floor	
9/12/2006	1268.1-1.100	Dana Berkow	Klipsch	RS-7	Audio	Bookshelf	
9/12/2006	1268.1-1.100	Dana Berkow	Klipsch	RSW-10	Audio	Powered Subwoofer	
9/12/2006	1268.1-1.100	Dana Berkow	Linn	Diskreet-Rd	Audio	In-wall	
9/12/2006	1268.1-1.100	Dana Berkow	Linn	Knekt RCU	Automation	Keypad	
9/12/2006	1268.1-1.100	Dana Berkow	Linn	Diskreet-Rd	Audio	In-wall	

Enhancement: Project/Change Orders: Status Flag

A Change Order Status Flag has been added to enable you to show the status of the CO. You can also use the CO Reference field for additional information.

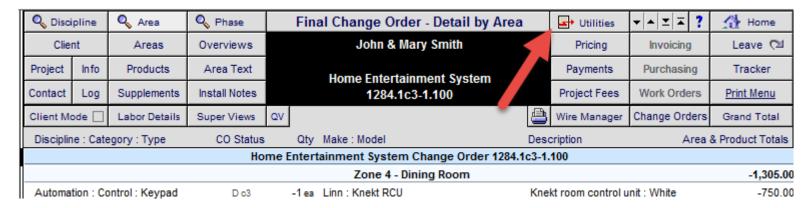


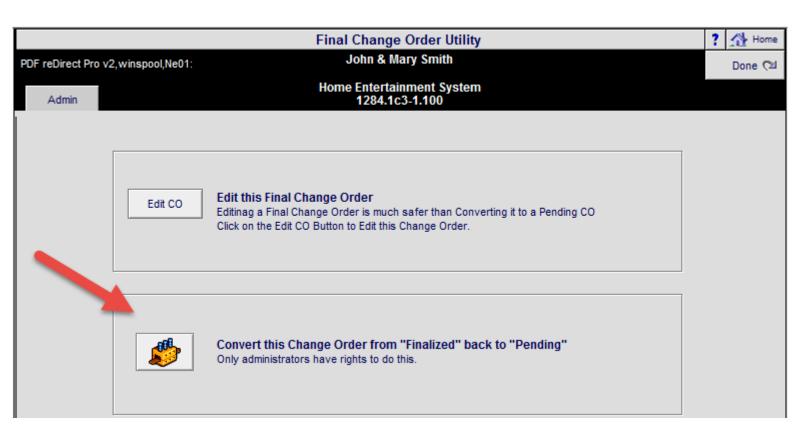
Enhancement: Project/Change Order/Utility: Convert Final CO

In addition to being able to Edit a Final Change Order, you now have the ability to Convert a Final Change Order back to a Pending Change Order.

Users need to have Access Rights to Convert Final CO's.

Access Rights are set in Master Prefs/Users/Access Rights



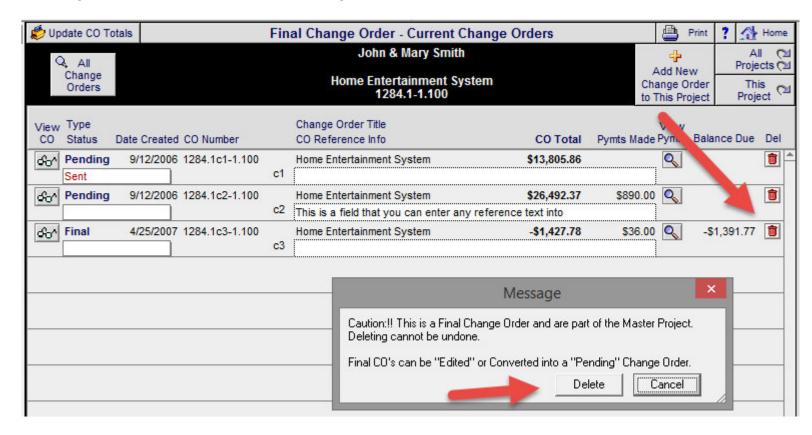


Enhancement: Project/Change Orders: Delete Final CO

You can now Delete Final Change Orders.

Users need to have Access Rights to Delete Final CO's.

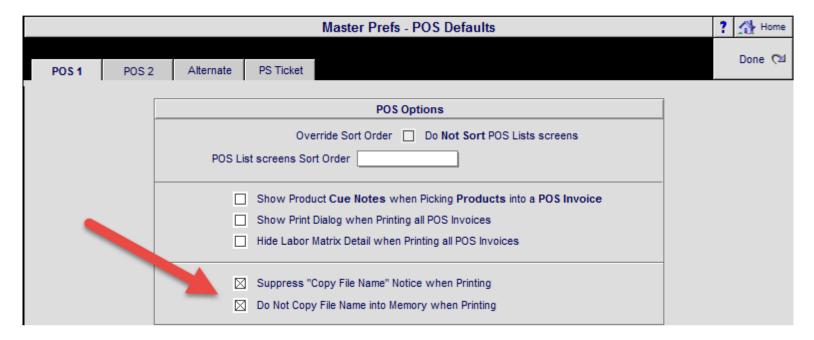
Access Rights are set in Master Prefs/Users/Access Rights



Enhancement: POS/Printing Invoices: Do not Copy File Name Option

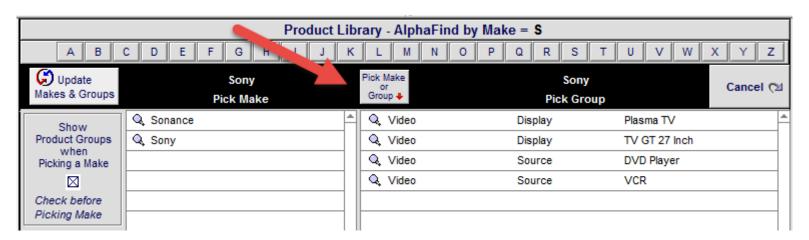
When printing a POS invoice you now can choose to Not Copy the File name so that you can paste a different copied name into the pdf file you are creating.

Please go into Master Prefs/POS Defaults to check this new Option



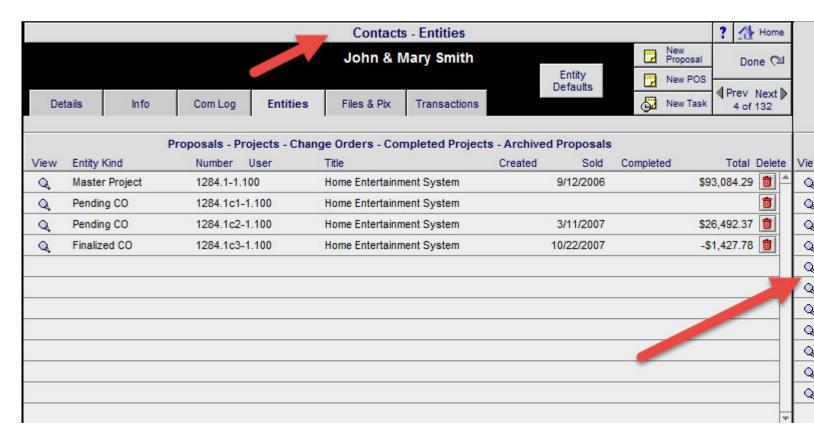
Enhancement: Product Library/AlphaFinder: Pick Make or Group

If you choose the option to show Product Groups when using the AlphaFinder, you now have a new button that will appear after you pick the Make, and you can choose to click on that button to simply choose the Make if you don't want to click on a Group.

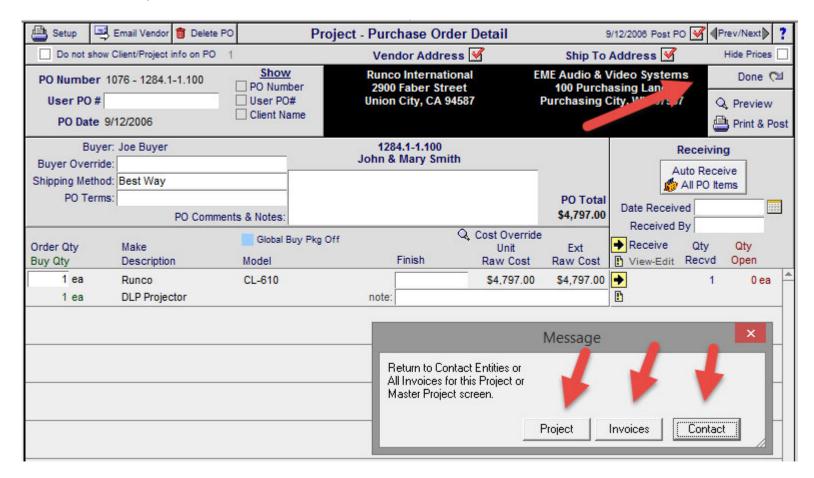


Enhancement: Contact/Entities: View All Invoice and/or Project

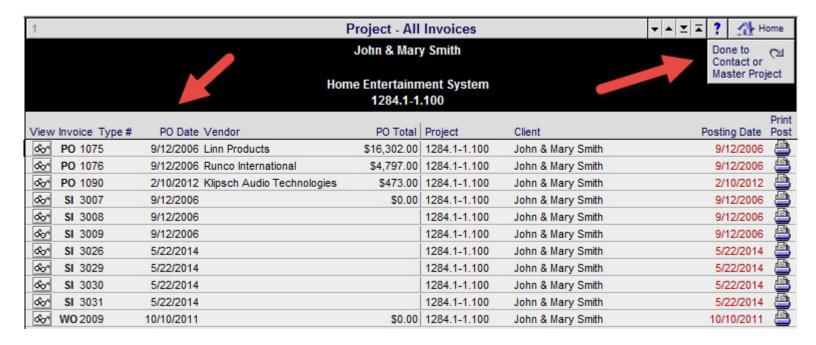
When Viewing Project Invoices from the Contact Entity screen, you can now choose to return to the Contact screen or View all of the Project Entities or go to the Master Project itself.



Clicking Done gives you the Option to return to the Contact screen or View all of the Invoices for this Project or Go to the Master Project screen.

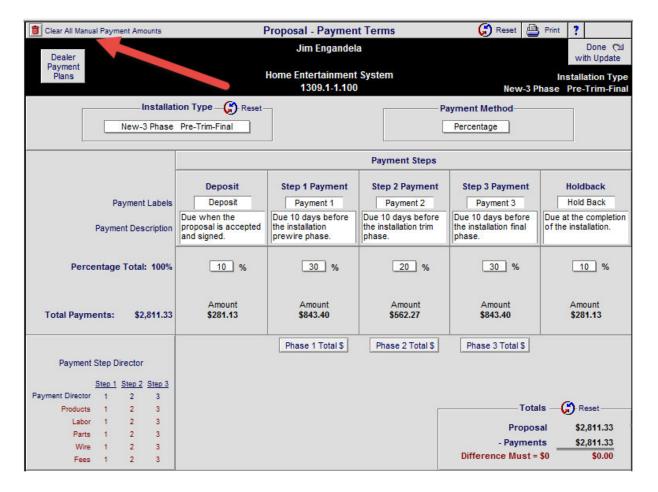


From the Project screen you can either View an existing Invoice or Go to the Master Project screen or Sales Invoices or Work Orders.



Fix: Proposal & Pending CO/Payments: Clear Manual Payment Utility

The utility that clears all Manually entered Payment Amounts now works properly and clears all Payments



Fix: POS/Invoices: Picking Products from Product Library returns to 1st line

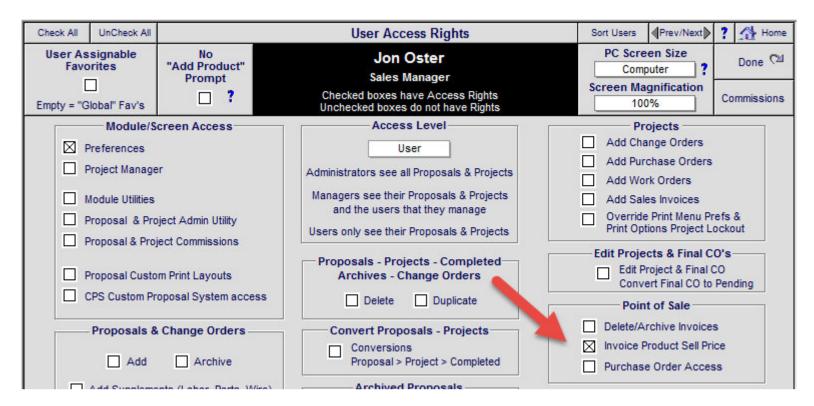
Creating a POS PO from the Product Library and then adding more items to the PO was causing the next PO created to add the Product to the second line on the POS Invoice instead of the 1st line. This has been corrected.



Fix: POS/Invoices: Pick Product Sell Price Access Rights

If the User did not have rights to change the POS Invoice Product Sell Price, then the Pick Product process was not able to populate the Sell Price either.

This has been corrected.



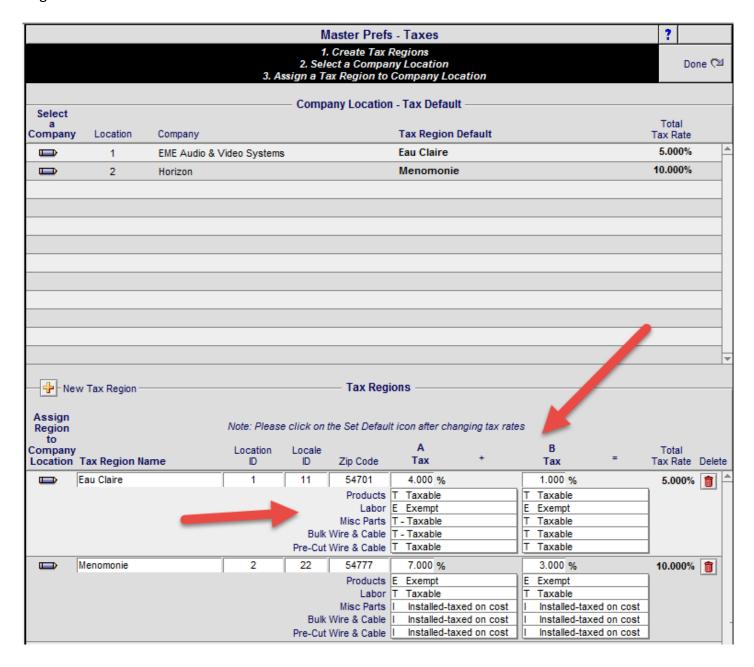
SCPS 11.7v1 Upgrade New Features, Enhancements and Fixes 2-16-2015

Enhancement: Master Prefs/Tax: Tax Prefs by Location & Region

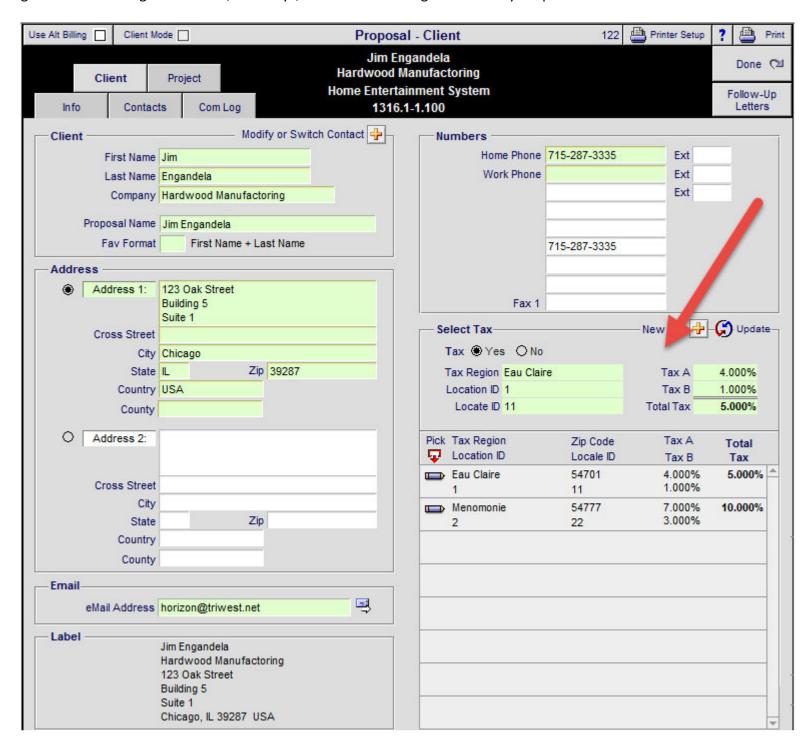
New Master Prefs/Tax screen GUI that shows Tax Preferences for each Tax Region.

After Upgrading SCPS the Tax Defaults for each Region will be automatically set to the single default settings of your previous SCPS version.

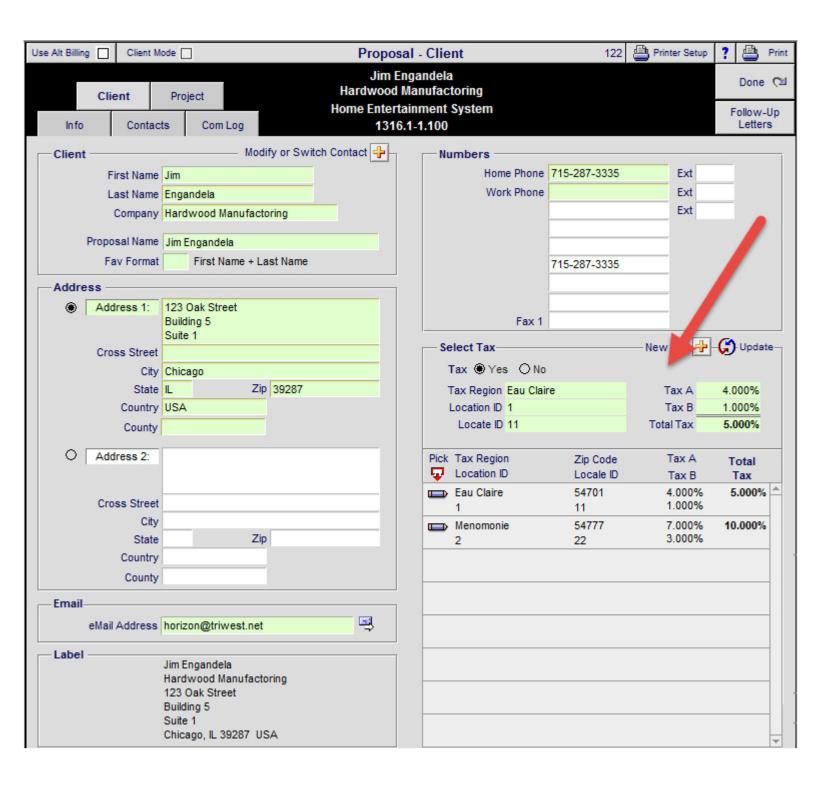
If you have more than one Tax Region, it will be necessary for you to manually set the Region Tax defaults on those Regions.



Tax Defaults for New Proposals are now automatically set (when a User Logs in) to the Master Prefs, Location and Region default settings. Of course, as always, these can be changed within any Proposal.



Tax Defaults for New POS Invoices are now automatically set (when a User Logs in) to the Master Prefs, Location and Region default settings. Of course as always these can be changed within any POS Invoice from the POS Invoice, Setup screen.



Enhancement: Master Prefs/Users/Access Rights: Rights for Editing Projects & Final CO's

In order to Edit a Project or Final Change Order users now need to have Access Rights to do this, set in the Master Preferences screen.

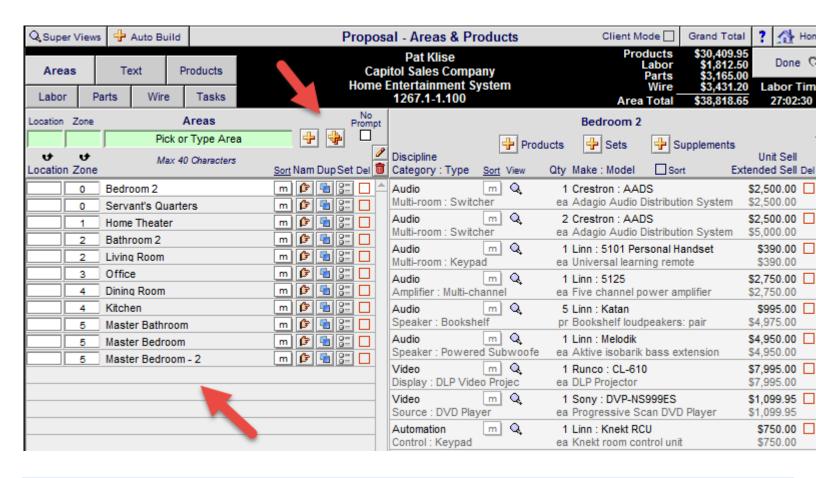






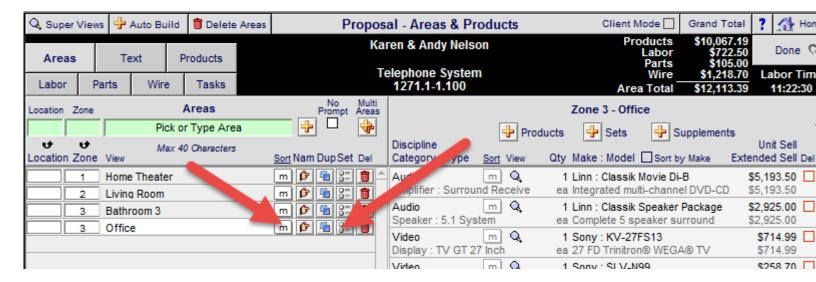
Enhancement: Proposals/Areas & Products: Increase Area field size and Improve Area GUI

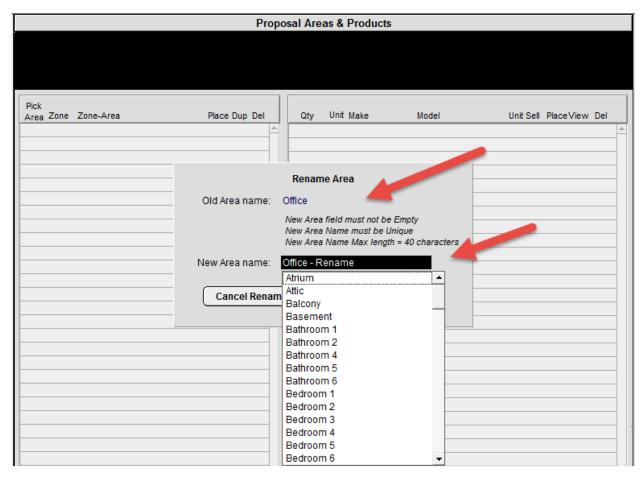
Increase size of screen, to increase size of Area field. Rearrange Area Portal Utilities for better clarity.

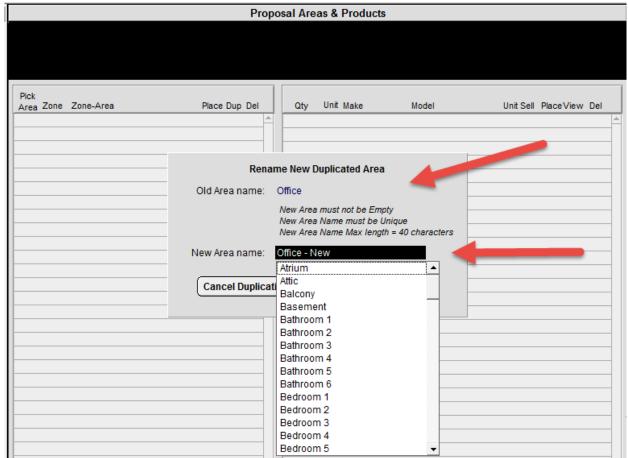


Enhancement: Proposals/Areas & Products: Duplicate and Rename Area Improvements

When Renaming or Duplicating an Area in a Proposal, the old Area name is now displayed, so that you know what it was, and can then change it to the new Area Name.







Enhancement: Proposals/Products: Redesign Product List screen for improved clarity

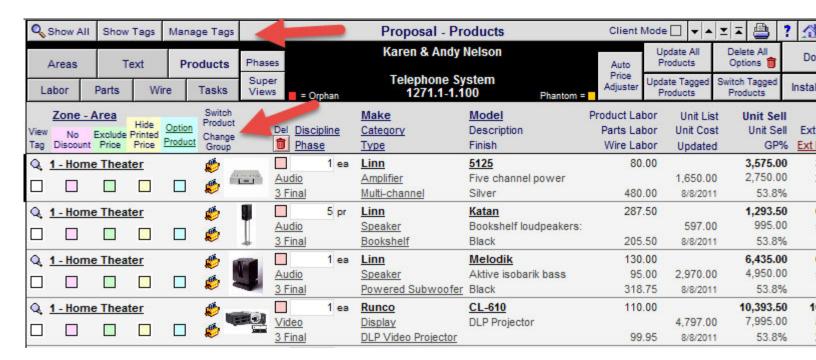
The Show All, Show Tags and Manage Tags button have been moved to the top left header bar.

The Phases and Super View buttons are now next to the other Navigation buttons.

All of the Check boxes for each Product are in a row and colored for ease of use.

The Zone - Area field has been increase in size to display the entire Zone - Area name.

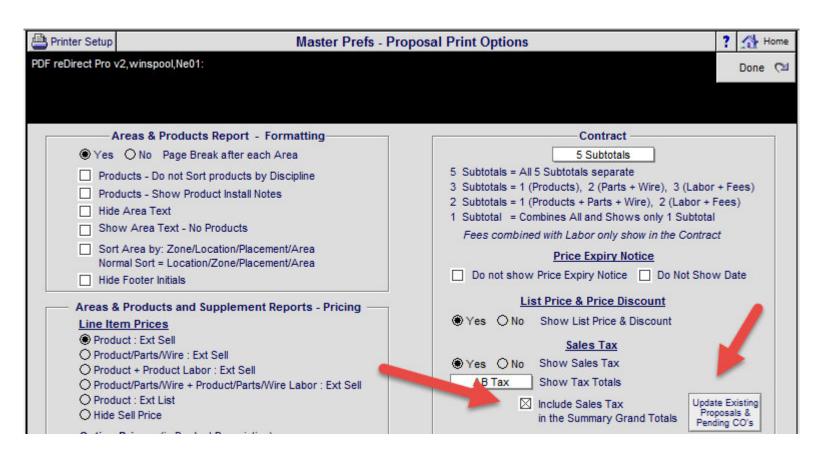
Finding Zone - Areas by clicking on the underlined Zone - Area now finds only that specific Zone - Area.

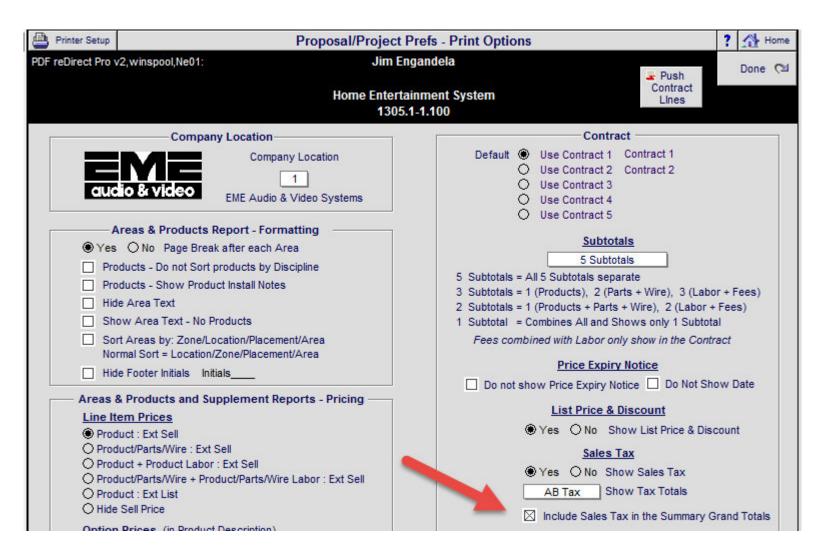


Home Automation for Ace Matthews All Creative Enterprises



	Area Summary Grand	Total includes Supplements
Zone 1 - Home Theater		\$30,296.49
Zone 2 - Living Room		\$11,062.45
Zone 4 - Dining Room		\$2,024.08
Zone 4 - Kitchen		\$2,024.08
Zone 5 - Master Bedroom		\$7,748.00
Zone 5 - Master Bathroom		\$1,521.62
Fees Grand Total		\$2,455.00
	Equipment	\$41,046.87
	Installation	\$4,258.33
	Misc. Parts	\$3,395.68
	Wire & Cable	\$8,528.20
	Additional Fees	\$2,455.00
	Total	\$59,684.08
	Tax	\$3,007.22
	Grand Total	\$62,691.30

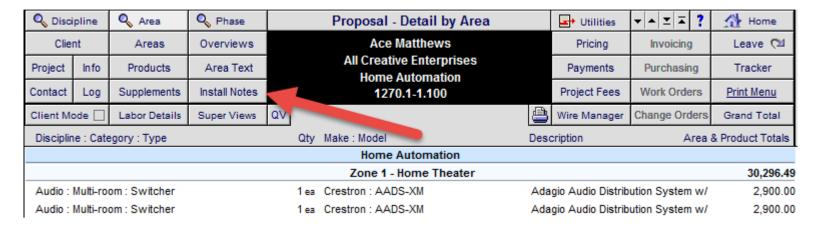


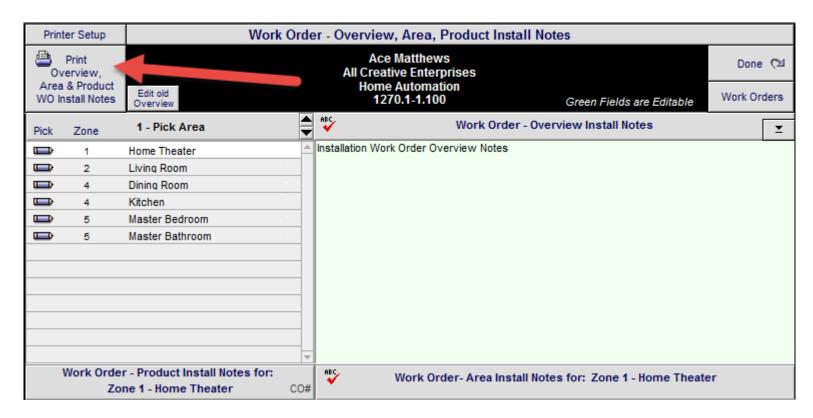


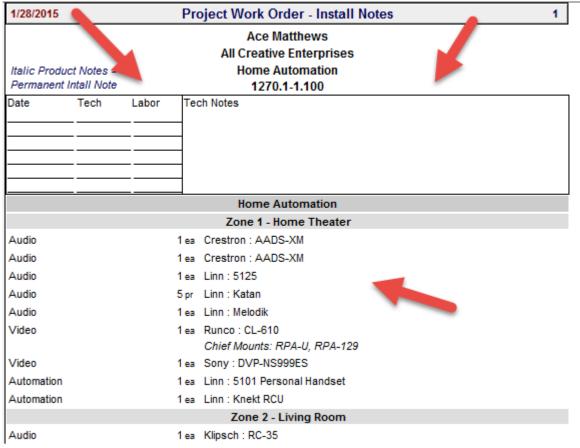
Enhancement: Proposals & Projects: Install Work Order Labor Time & Tech Notes

6 Install Labor Date, Tech and Labor Time Entries can now be made on the Install Work Order forms.

Also the gray background has been removed from the Product listings on this report for better readability.





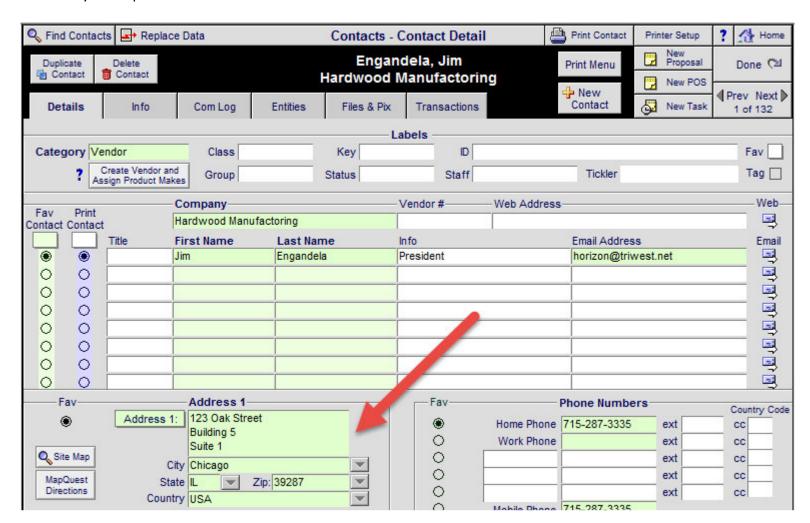


Enhancement: Proposals/Print Menu/Cover Page: Show Client Email on Cover Page

If you choose the Show Phone Number and Email on the Cover Page Option in Preferences, they will both show on the Printed Proposal Cover Page.

Also the Contact Address has been increased to 3 lines and the Country will now show on the Label after the Zip code.

Users that use the Custom Proposal Reports, please contact Horizon if you wish this new Cover Page format to be added to your Reports file.





HOME ENTERTAINMENT SYSTEM

Version 1

Designed and Prepared for

Jim Engandela Hardwood Manufactoring 123 Oak Street Building 5 Suite 1 Chicago, IL 39287 USA



(H) 715-287-3335 horizon@triwest.net

> Jim Engandela President







Enhancement: Project Manager/Sales Commissions: Project Salesman's Commissions

Project Sales Commission can now be automatically calculated and a Report printed for individual or All Salesmen for any date period.

Please note: This is new module and you should double check all of the commission numbers for accuracy before paying any salesman commission.

Please let Horizon know your thoughts and ideas for this new module.



SmartPartner SOFTWARE

High Definition Proposal & Project Management System



Master Tracker	Contacts	Proposals	Product Library	Project Manager CPS Archive User Login	
Utilities	Info	Projects	Sets Library		
Preferences	Forms	Completed	Text Library		
GraphicsDraw	Follow-Up	Point of Sale	Letter Library		

Sunday February 15, 2015

User: Jim Engandela - 100 Level: Administrator Fav: Global Location: 1 - EME Audio & Video Systems Tax Region: Eau Claire





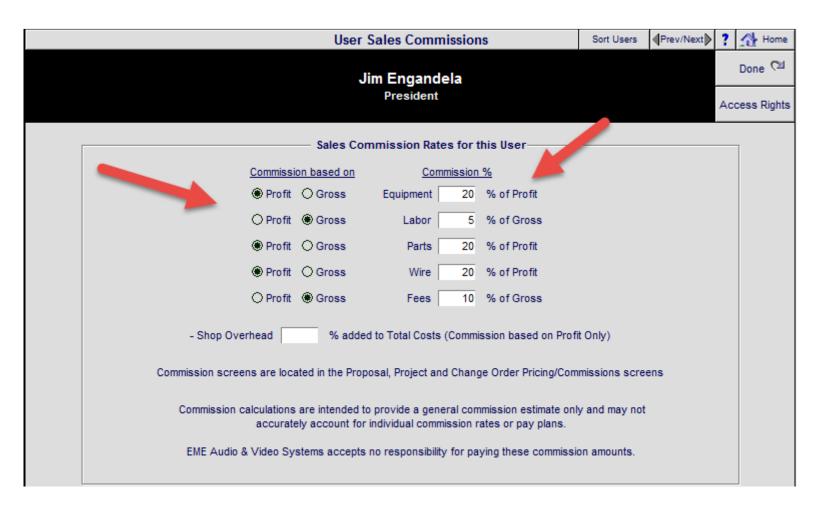


SmartPartner Version 11.7v1 Copyright 2003 - 2015

Usage permitted only by authorized Horizon SmartPartners with renewal in 60 Days Horizon Software accepts no liability, actual or implied, as a result of using this software or documentation

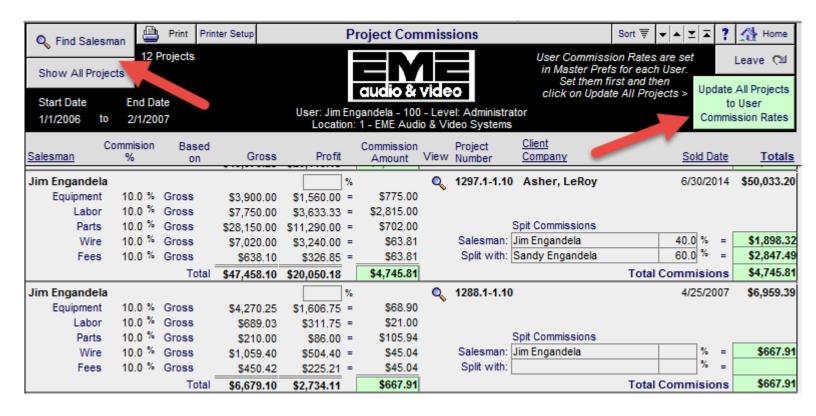
First Setup Users Sales Commissions Defaults for each User, in Master Preferences/Users/Access Codes/Commission.

This Commission Table can also be modified for any individual Project, from the Pricing/Commissions screen within a Project.

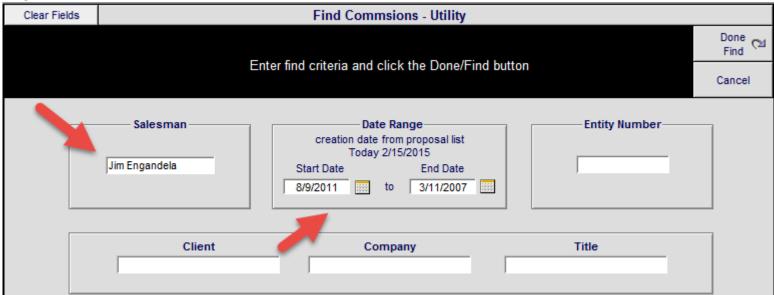


Then Update the Sales Commission calculations for all Project in SCPS.





You can then choose to Print all of the Sales Commissions or use the Find Salesman button to find a specific Salesman or date range.



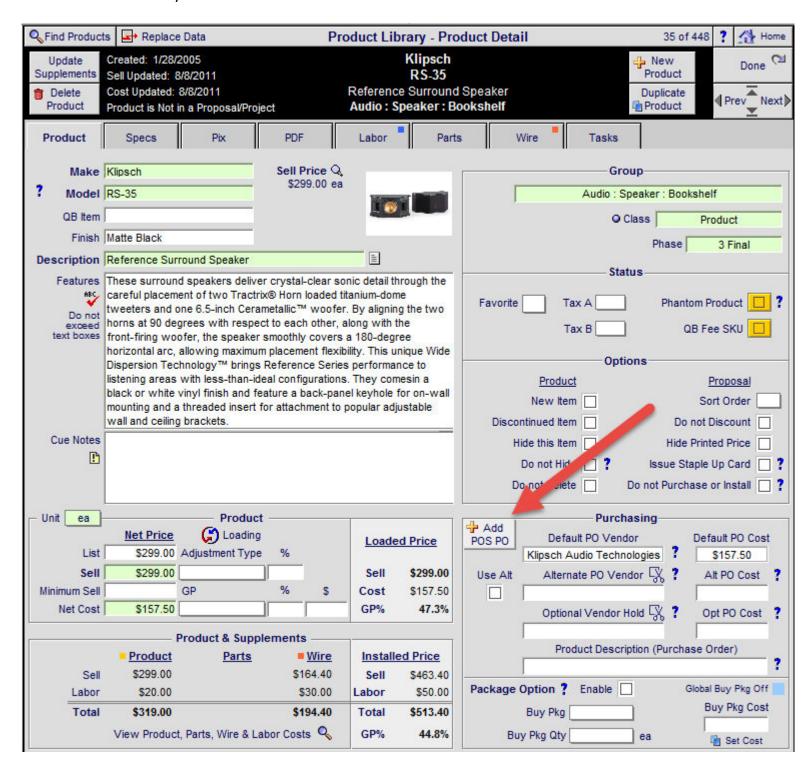
Then Print the Commission Report.

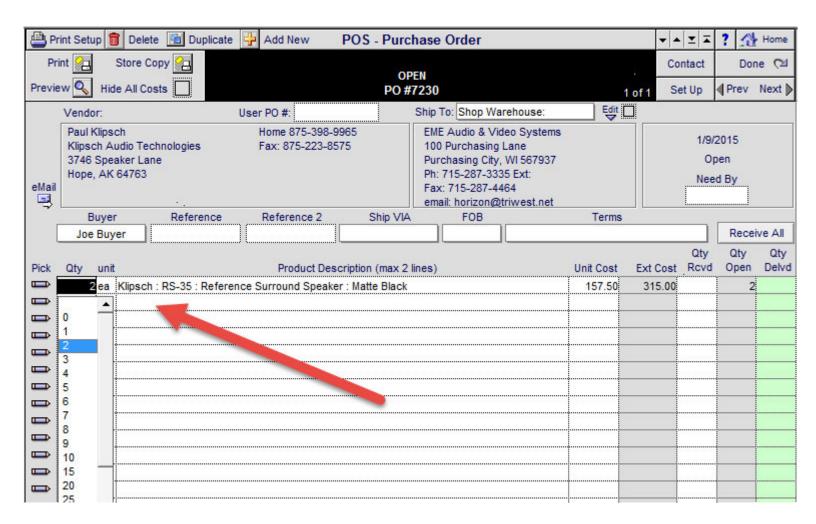
Start Date 8/9/2011		I Date 1/2007	E		Video Sys Sales Co		Confidential Sions	Report		_	2/15/2015 Page 3
Salesman	Commision %	Based on	Gross	Profit	Commiss Amoun		Project Number	Client Company		Sold Date	Totals
Jim Engandela	a				%		1297.1-1.10	Asher, LeRoy		6/30/2014	\$50,033.20
Equipment	10.0 %	Gross	\$3,900.00	\$1,560.00	= \$775.	00					
Labor			\$7,750.00	\$3,633.33	= \$2,815.	00					
Parts	10.0 %	Gross	\$28,150.00	\$11,290.00	= \$702.	00		Spit Commissions			
Wire	10.0 %	Gross	\$7,020.00	\$3,240.00	= \$63.	81	Salesman:	Jim Engandela		40.0 % =	\$1,898.32
Fees	10.0 %	Gross	\$638.10	\$326.85	= \$63.	81	Split with:	Sandy Engandela		60.0 % =	\$2,847.49
		Total	\$47,458.10	\$20,050.18	\$4,745.	81			Total	Commisions	\$4,745.81
Jim Engandela	a				%		1298.1-1.10	Asher, LeRoy		7/2/2014	\$40,906.38
Equipment	10.0 %	Gross	\$37,500.00	\$18,750.00	= \$67.	50					
Labor	10.0 %	Gross	\$675.00	\$337.50	= \$0.	00					
Parts	10.0 %	Gross	\$0.00	\$0.00	= \$0.	00		Spit Commissions			
Wire	10.0 %	Gross	\$0.00	\$0.00	= \$189.	53	Salesman:	Jim Engandela		% =	\$4,007.03
Fees	10.0 %	Gross	\$1,895.25	\$1,022.63	= \$189.	53	Split with:			% =	
		Total	\$40,070.25	\$20,110.13	\$4,007	03			Total	Commisions	\$4,007.03
Jim Engandela	a				%		1303.1-1.10	Engandela, Jim			\$2,811.33
Equipment	10.0 %	Gross	\$2,500.00	\$1,250.00	= \$4.	50		Hardwood Manuf	actorino	1	
Labor	10.0 %	Gross	\$45.00	\$22.50	= \$0.	00					
Parts			\$0.00	\$0.00	= \$0.	00		Spit Commissions			
Wire	10.0 %	Gross	\$0.00	\$0.00	= \$12.	64	Salesman:	Jim Engandela		10.0 % =	\$26.71
Fees	10.0 %	Gross	\$126.35	\$68.18	= \$12.	64	Split with:	Dave Dowling		90.0 % =	\$240.42
		Total	\$2,671.35	\$1,340.68	\$267.	14			Total	Commisions	\$267.14
								Jim Engandela	Total Co	mmisions	\$42,154.09

Enhancement: Product Library/Product Detail: Add POS PO for Product

You can now create a POS Purchase Order for a Product directly from the Product Library Detail screen. If a Contact Vendor has not been created, you will be requested to create one prior to creating the PO.

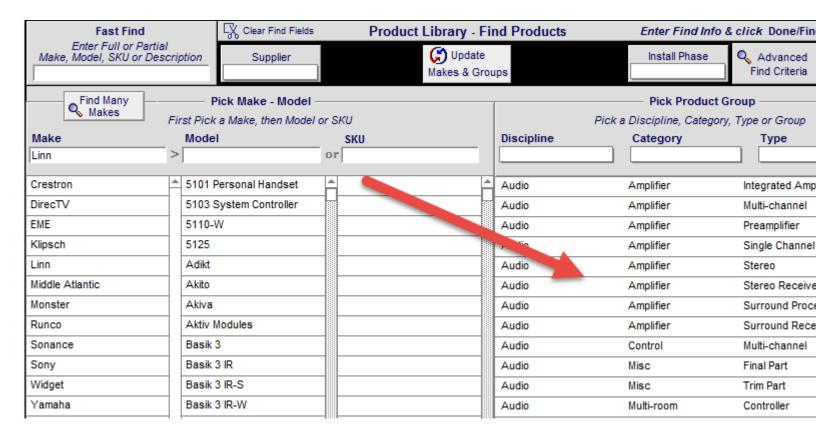
Once the PO is created you can Pick additional Products to Add to that PO.





Enhancement: Product Library/Find Products: Improve Find GUI & show only Groups with Products

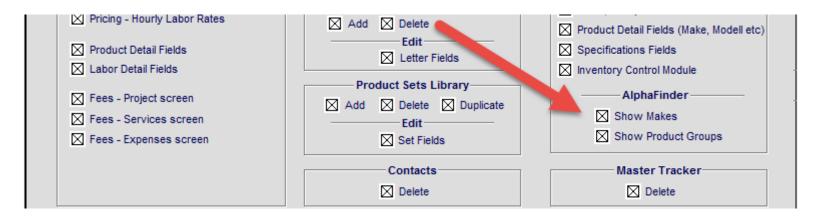
Improve Find GUI & show only Groups with Products assigned to them.



Enhancement: Product Library/AlphaFinder: Find by Group - User Option

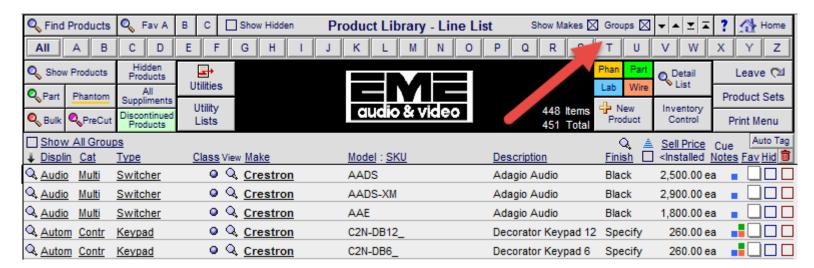
Each User can set his own Product Library - AlphaFinder Group Option in Master Prefs/Users/Access Rights.



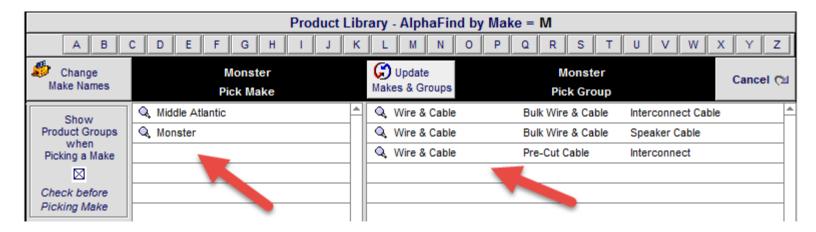


When selecting a Make in the AlphaFinder, all of the Product Groups for that Make will appear and the desired Group can be selected, which will then show only the Product for that Make and Group.

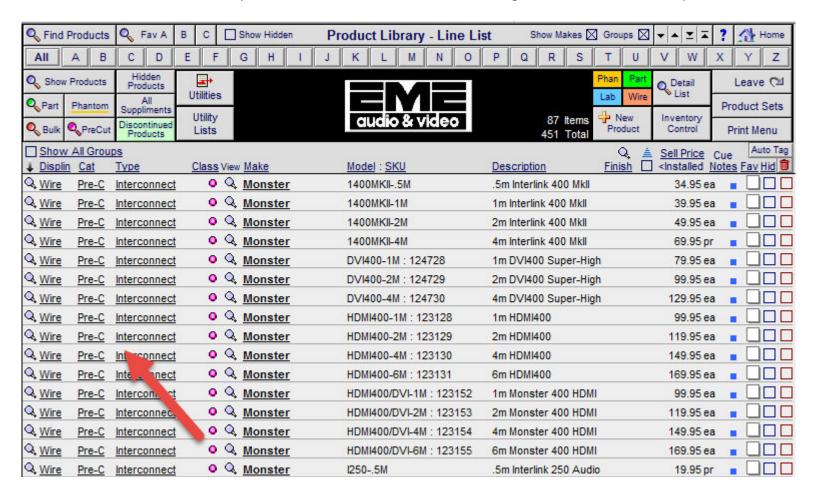
These User Default settings can be changed in the Product Library at any time, but will be reset to the User Default when Entering the Product Library.



Clicking on the desired Make int he AlphaFind screen will display all of the Product Groups for that Make

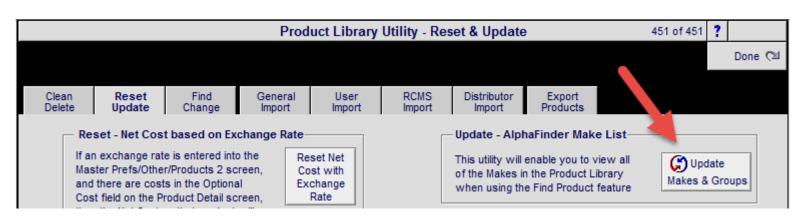


Click on the desired Product Group with show all of the Products in the Assigned to that Product Group.



Enhancement: Product Library/Utility/Reset Update: Update Makes & Groups

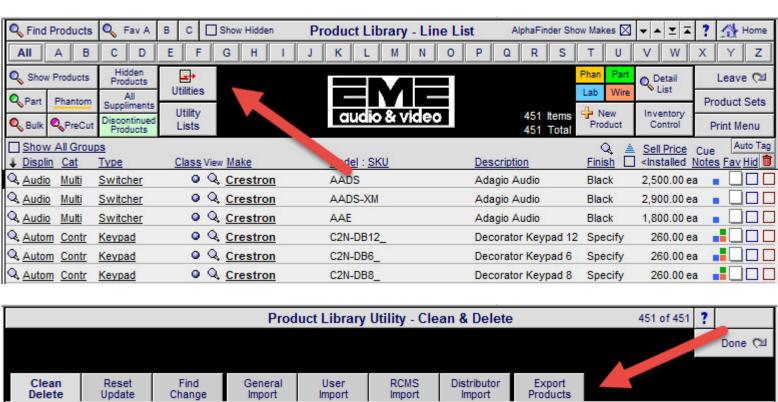
Updating Product Makes and Groups in the Product Library routine has been improve to increase th processing speed.

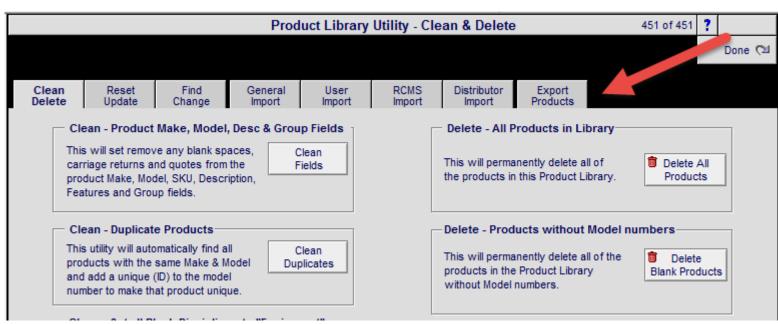


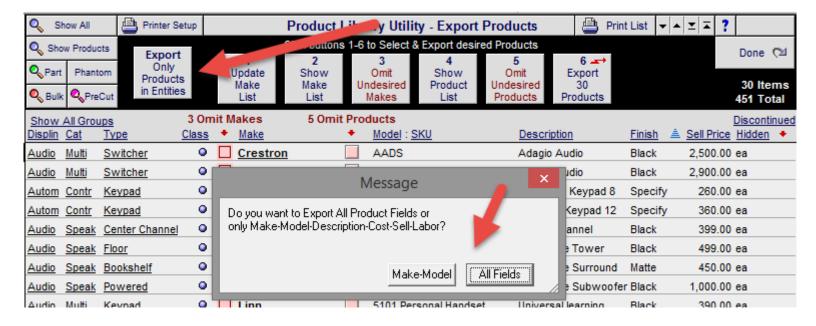
Enhancement: Product Library/Utilities/Export: Export Only Products in Entities

You can now export only Products that are in Entities. Entities are Proposals, Projects, Change Orders and Completed Projects.

You also have the choice to Export All Product Fields or only Make - Model -Description - Cost -Sell - Labor







Opened file in Excel

PD_MAKE	PD_MODEL	PD_SKU	PD_DESCRIP
Crestron	AADS		Adagio Audio Distribution System
Crestron	AADS-XM		Adagio Audio Distribution System w/ XM Sat Radio
Crestron	C2N-DB8_		Decorator Keypad 8 Button
Crestron	CNX-B12_		Designer Keypad 12 Button
Klipsch	RC-35		Center Channel Speaker
Klipsch	RF-35 (6483)		Reference Tower Speaker
Klipsch	RS-7		Reference Surround Speaker
Klipsch	RSW-10		Reference Subwoofer
Linn	5101 Personal Handset		Universal learning remote
	-		

Enhancement: Contacts/Entities: Go Directly to Project & Completed Invoices

You can now go directly to any Project Purchase Order, Work Order or Sales Invoices for a Contact.

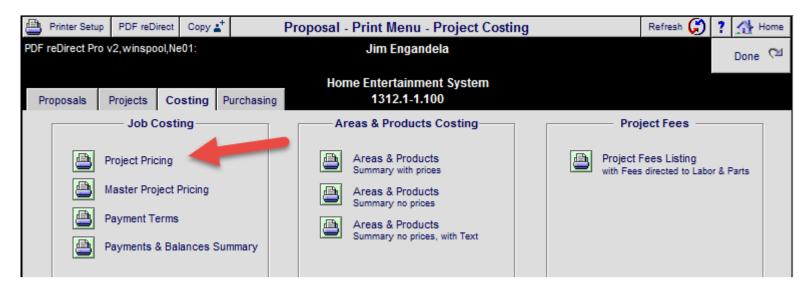


Clicking on the Done button in the Invoice will return you to the Contact Entity screen.



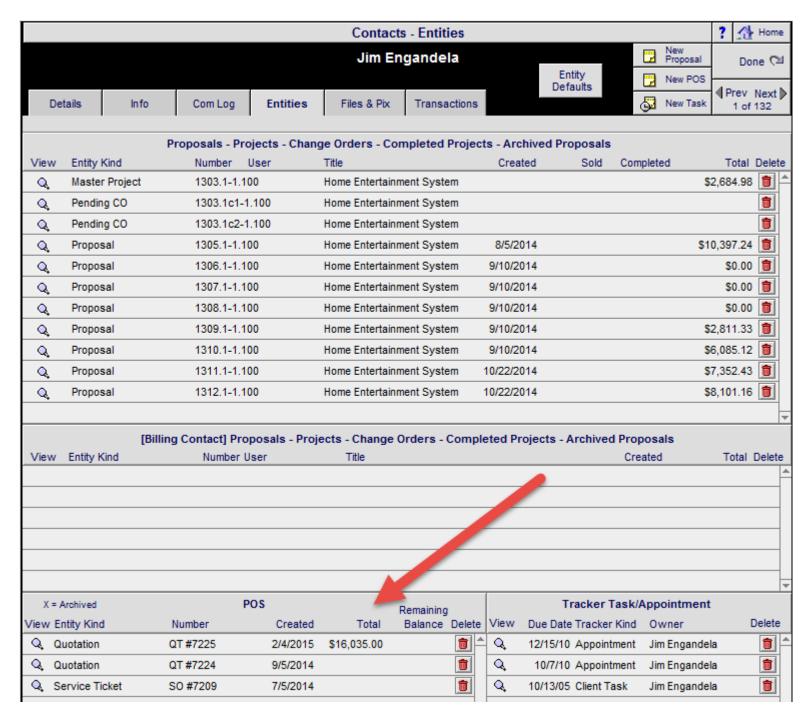
Fix: Proposal/Print Menu/Job Costing: Printing the Pricing Report now prints and returns to the Costing screen

Printing the Pricing Report now prints and returns to the Costing screen.



Fix: Contact/Entities: POS Invoice Totals are now Properly Posted to this screen

When viewing a POS invoice from the Contact Entities screen...the POS Invoice Total displayed in the Entities screen is now updated to the current POS Invoice total.





Fix: Proposal/Areas: Delete Areas button now does not delete All Areas

Delete boxes on the Areas portal was deleting all Areas if that Area was renamed. This has been corrected.

